

Contents lists available at ScienceDirect

Physica A



journal homepage: www.elsevier.com/locate/physa

Curve-fitting on experimental thermal conductivity of motor oil under influence of hybrid nano additives containing multi-walled carbon nanotubes and zinc oxide



Huawei Wu^{a,b}, Abdullah A.A.A. Al-Rashed^c, Azeez A. Barzinjy^{h,i}, Amin Shahsavar^d, Ali Karimi^e, Pouyan Talebizadehsardari^{f,g,*}

^a Hubei Key Laboratory of Power System Design and Test for Electrical Vehicle, Hubei University of Arts and Science, Xiangyang 441053, China

^b School of Automotive and Traffic Engineering, Hubei University of Arts and Science, Xiangyang 441053, China

^c Department of Automotive and Marine Engineering Technology, College of Technological Studies, The Public Authority for Applied Education and Training, Kuwait

^d Department of Mechanical Engineering, Kermanshah University of Technology, Kermanshah, Iran

^e Department of Mechanical Engineering, Najafabad Branch, Islamic Azad University, Najafabad, Iran

^f Department for Management of Science and Technology Development, Ton Duc Thang University, Ho Chi Minh City, Vietnam

^g Faculty of Applied Sciences, Ton Duc Thang University, Ho Chi Minh City, Vietnam

^h Physics Education Department, Tishk International University TIU, Erbil, Kurdistan Region, Iraq

¹ Physics Department, College of Education, Salahaddin University-Erbil, Kurdistan Region, Iraq

HIGHLIGHTS

- Experimental investigation on thermal conductivity of ZnO-MWCNT/SAE 10W40 hybrid nanofluid.
- Thermal conductivity ratio enhances with increasing the solid volume fraction and temperature.
- Curve-fitting on test measurements as a function of volume fraction and temperature.
- Deviation analysis of the thermal conductivity ratio.
- Good agreement between experimental results and correlations outputs.

A R T I C L E I N F O

Article history: Received 8 March 2019 Received in revised form 9 April 2019 Available online 29 July 2019

Keywords: Curve-fitting method Hybrid nano-lubricant Thermal conductivity Experimental data Correlation development

ABSTRACT

Hybrid nanofluids has been attracted lots of attention due to simultaneous take advantage of the properties of two or more kinds of nanoparticles in the base fluid. Carbon Nanotubes (CNTs) are utilized widely attached to metal oxide nanoparticles due to significant thermal characteristics. This study aims to assess experimentally the thermal conductivity of the hybrid nanofluid of Zinc Oxide (ZnO) and Multi-Wall CNT (MWCNT) in Engine oil (SAE 10W40). The influences of nanoparticles concentration as well as fluid's temperature are evaluated. The experiments performed at the temperature between 25 °C and 50 °C and nanoparticles volume fraction from 0.05 to 0.8 %. The experimental results showed that a higher ratio of nano-lubricant thermal conductivity is achieved for a higher volume fraction and temperature of nanoparticles. According to the absence of an exact relationship to determine the thermal conductivity of ZnO-MWCNT/Engine oil, a correlation is developed based on the test measurements presented in terms of volume fraction and temperature using a curve-fitting method. A deviation

* Corresponding author at: Faculty of Applied Sciences, Ton Duc Thang University, Ho Chi Minh City, Vietnam *E-mail addresses:* huawei.wuhb@gmail.com (H. Wu), azeez.azeez@su.edu.krd (A.A. Barzinjy), a.shahsavar@kut.ac.ir (A. Shahsavar), ptsardari@tdtu.edu.vn (P. Talebizadehsardari). analysis is also performed on the ratio of thermal conductivity achieved from the developed correlation and experimental data showing a reasonable agreement © 2019 Elsevier B.V. All rights reserved.

1. Introduction

In order to modify the rate of heat transfer, nanofluids has been widely used in recent years which are manufactured from the suspension of nanoparticles in a base fluid and many applications have been reported for them [1-10]. By adding solid nanoparticles to the base fluid, the characteristics of the nanofluid such as the thermal conductivity are modified. The effective thermal conductivity can be determined approximately based on the Maxwell theory [1]. Lots of researches has been studied the thermophysical properties of nanofluids [11–33]. Recently, new nano-additives containing two or more nanoparticles have been used by researchers. This group of nano-additives is called hybrid nano-additive. Table 1 presents an overview of the previous researches on hybrid nanofluids.

Here, the details of some works performed on hybrid nanofluids are briefly reviewed. Execution on the effective thermal conductivity of hybrid nanofluid including Magnesium Oxide (MgO) and Functionalized Multi-walled CNTs (FMWCNTs) in ethylene glycol (EG) was investigated experimentally by Afrand [34]. His research was arranged for solid volume fractions range from 0% to 0.6% and various temperatures range from 25 °C to 50 °C. He showed that the thermal conductivity of nanofluids supremely boosts by enhancing solid volume fractions of nano-particles in the base fluid. Furthermore, the thermal conductivity of EG raises by raising the temperature at the modified set up; even though, the thermal conductivity of hybrid nanofluid enhances marginally. At the concentration of 0.6% and temperature of 25 °C, the supremum augmentation is 21.3%. Finally, he reached an accurate correlation in order to calculate the thermal conductivity in terms of solid volume fractions and temperatures. Rostami et al. [35] studied experimentally on the preparation and determination of the thermal conductivity of a novel hybrid nanofluid which was prepared by the Two-step method. They employed the hybrid nanofluid including antifreeze as the base fluid with Copper Oxide (CuO) and Graphene oxide (GO). The surface and atomic structure of the nano-additives, respectively, were classified by XRD and FESEM examinations. They evaluated different volume fractions of 0.1%, 0.2%, 0.4%, 0.8%, 1.6% and different temperatures range from 25 °C to 50 °C. They showed an improvement in the thermal conductivity of nanofluid for a higher concentration of nanoparticles using KD2-Pro analyzer. The maximum amplification of thermal conductivity of the proposed nanofluid was 43.4%. Safaei et al. [36] performed an experimental analysis of a hybrid nanofluid including Zinc Oxide (ZnO) and Titanium Oxide (TiO₂) in EG. They achieved variable functions, using the curve-fitting method to calculate the thermal conductivity. They showed thermal conductivity increment using the produced hybrid nanofluid compared with the base fluid. Furthermore, the finest transfer correlation for training the artificial neural network was carefully chosen in terms of volume fraction and temperature of the ZnO-TiO₂/EG hybrid nanofluid. They have proved that the neural network is capable to foretell the nanofluid's thermal conductivity extension because the ANN consequences and examined data comparison had great accuracy. Hemmat Esfe et al. [37] investigated a hybrid nanofluid in which SWCNT-MgO particles were suspended in EG. They studied different volume fractions of 0.015%, 0.025%, 0.05%, 0.1%, 0.2%, 0.35%, 0.45% and 0.55% at different temperatures range from 25 °C to 50 °C for the nanofluid. They presented that the thermal conductivity amplification is depended on the amount of nanoparticles and temperature. Furthermore, in 0.55% volume fraction, there was an unexpected growth up to 35% in the thermal conductivity. They showed that the thermal conductivity of nanofluids is highly affected by temperature growing. Additionally, the cost of nanofluid could be diminished by adding MgO nanoparticles. They have achieved a correlation for the thermal conductivity of hybrid nanofluid showing a great agreement based on the experimental data. Aparna et al. [38] investigated on the thermal conductivity of Al_2O_3/Ag (50:50) vol% as a hybrid nanofluid with the base fluid of distilled water experimentally. The stability was prepared by applying Polyvinylpyrrolidone. Particularly, surface properties, the particle size and the surface charge were analyzed using X-ray diffraction, dynamic light scattering and zetapotential, respectively. Their experiments were accomplished for particle loading range from 0.005 vol% to 0.1 vol%. The transient hot-wire method was used to measure the thermal conductivity of nanofluid. Their results exhibited that this especial hybrid nanofluid called Al₂O₃/Ag has a greater increment in thermal conductivity than Al₂O₃. They suggested a correlation in which they were capable to determine the thermal conductivity.

The aim of this paper is to examine the nano-lubricant thermal conductivity created by ZnO-MWCNT/Engine oil (SAE 10W40) experimentally. The influences of nanoparticles concentration and fluid's temperature on the thermal conductivity are studied. A correlation is developed to determine the thermal conductivity of nano-lubricant. To the best of author's knowledge, for the proposed nano-lubricant, no comprehensive study and no developed correlation has been shown in the literature.

2. Material specification

The specifications of nano-additives are presented in Tables 2 and 3.

Table 1

A brief review of the hybrid nanofluids studies.

Ref.	Base fluid	Nano particles	Volume concentration (%)	Temperature (°C)	Enhancement in thermal conductivity (%)
[39]	EG	ZnO-TiO ₂	0.1-3.5	25-50	32
[40]	Water	ZnO-Ag	0.125-2	25-50	26
[41]	waterand EG (60:40)	DWCNTs-ZnO	0.025-1	25-50	33
[42]	waterand EG (50:50)	ZnO-MWCNTs	0.02-1	30–50	28.1
[43]	water and EG (40:60)	SWCNTs-ZnO(30:70)	0.05-1.6	26-50	45
[44]	Thermal Oil	Al_2O_3 -MWCNTs(85–15)	0.125-1.5	25-50	45
[34]	EG	MgO-FMWCNTs	0-0.6	25-50	21.3
[45]	EG	FMWCNTs-Fe ₃ O ₄	0-2.3	25-50	30
[46]	Water	TiO ₂ -MWCNTs	0.02-0.08	36-60	13.71
[47]	Water	Ag-MWCNTs	0.1	20-50	20.4

Та	bl	е	2

Engine oil engeifications	(Dohnon	Cuman	Dichton	CAE	1011/10	0:1)
Engine oil specifications	Demain	Super	FISHIdZ	SAE	100040	UII).

Viscosity (100 °C)	15.5 cst
Density (15 °C)	869 kg/m ³
Viscosity Index	160
Flash Point	224 °C
Pour Point	−33 °C

Table 3

MWCNTs and	$1 ZnO_2$	specifications.
------------	-----------	-----------------

Specifications	Multi-walled carbon nanotubes	Zinc Dioxide (ZnO)	
	(MWCNT)		
Purity (%)	>97%	>99%	
Color	Black	Milky white	
Size <nm></nm>	20-30	25-35	
Density <gr cm<sup="">3></gr>	2.1	5.6	
Specific area <m<sup>2/gr></m<sup>	110	35–50	

Table 4

The required MWCNT and ZnO nanoparticles mass at different concentrations.

No.	Volume fraction(%)	Density (gr/cm ³)		Mass (g	Mass (gr)	
		ZnO	MWCNT	ZnO	MWCNT	
1	0.05			0.42	0.158	
2	0.1			0.84	0.315	
3	0.2	5.6	2.1	1.68	0.63	
4	0.4			3.36	1.26	
5	0.6			5.04	1.89	
6	0.8			6.72	2.52	

The Two-step procedure was used for nano-lubricant preparation for different nanoparticles volume fractions. The required amounts of nanoparticles and base fluid for preparation of different volume fractions is determined based on:

$$\phi = \left\lfloor \frac{\left(\frac{w}{\rho}\right)_{ZNO} + \left(\frac{w}{\rho}\right)_{MWCNTs}}{\left(\frac{w}{\rho}\right)_{ZNO} + \left(\frac{w}{\rho}\right)_{MWCNTs} + \left(\frac{w}{\rho}\right)_{SAE10W40}} \right\rfloor \times 100$$
(1)

The required amount of ZnO and MWCNT (75:25) is shown in Table 4 at different concentrations.

3. Preparing the nanofluid

In order to make the nano-lubricant at various volume fractions based on Two-stage method, the masses required for making desirable volume fractions were employed according to Table 4. Then, the nanoparticles were poured into the base fluid and stirred for 2.5 h by a magnetic stirrer. Next, the mixture was sonicated at 24 kHz for 6 h using a 400 W ultrasonic device (Hielscher, Germany) to break the aggregates and fully suspend the nanoparticles in the base fluid. The produced nano-lubricant offers desirable stability, showing no sign of precipitation or sedimentation before the experiment. The structure and size of the dried MWCNTs and ZnO nanoparticles were examined by X-ray diffraction. The

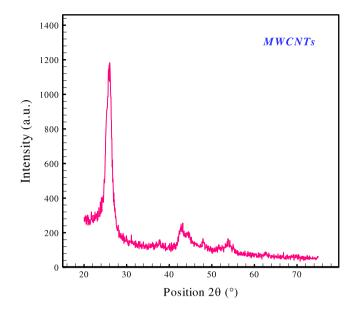


Fig. 1. XRD of MWCNTs.

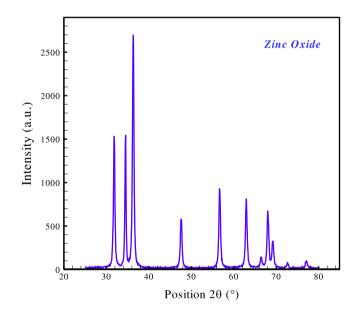


Fig. 2. XRD of ZnO nanoparticles.

size and structure of the nanoparticles were verified by XRD diagrams. The XRD results of the nanotubes and nanoparticles are presented in Figs. 1 and 2, respectively.

4. Measuring thermal conductivity

KD2-Pro device is employed for thermal conductivity measurement of the hybrid nano-lubricant. The device mainly operates using the transient hot-wire method as one of the best precise methods. The KS-1 sensor of the device with a maximum precision of 5% is used in this test.

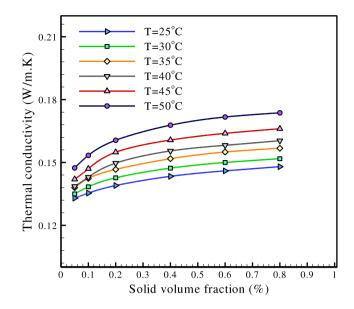


Fig. 3. K_{eff} against the volume fraction at different temperatures.

T (0, C)			0.7	10		= 0
T(°C)	25	30	35	40	45	50
$\varphi(\%)$						
0	0.132	0.133	0.135	0.136	0.137	0.139
0.05	0.133	0.135	0.138	0.140	0.142	0.146
0.1	0.135	0.137	0.141	0.143	0.147	0.152
0.2	0.141	0.144	0.148	0.151	0.156	0.162
0.4	0.143	0.146	0.151	0.156	0.160	0.165
0.6	0.146	0.150	0.155	0.159	0.163	0.171
0.8	0.148	0.152	0.156	0.160	0.167	0.174

5. Results and discussion on thermal conductivity

Table 5

5.1. Volume fraction effect

The thermal conductivity of hybrid nano-lubricant (K_{eff}) in terms of volume fraction is illustrated in Fig. 3 at various temperatures. Considering the data presented at T = 25 °C, K_{eff} rises from 0.133 W/m°C to 0.148 W/m°C when the volume fraction increments from 0.05 to 0.8, with the highest K_{eff} corresponds to the largest volume fraction. At T = 30 °C, increasing the volume fraction of nanoparticles from 0.05 to 0.8 results in a higher K_{eff} obtained from 0.135 W/m^oC to 0.152 W/m°C. Increasing the volume fraction to 0.05 at T = 35 °C results in a higher K_{eff} by almost 2.22% compared with the base fluid. At the same temperature, a higher nanoparticles volume fraction implies an increase in K_{eff} . The largest increase in K_{eff} corresponds to the volume fraction of 0.8, for which K_{eff} enhances by almost 13.46% at T = 35 °C. Similarly, increasing the volume fraction of the nanofluid to 0.05 at T = 40 °C results in an enhancement of K_{eff} by almost 2.9%, while increasing the volume fraction up to 0.8, enhances K_{eff} by 17.6% at the same temperature. It is also deduced from the data that temperature increment of the base fluid from 25 °C to 40 °C, and the addition of nanoparticles at a volume fraction of 0.8 increases K_{eff} by 8.10%. At T = 45 °C and 50 °C, increasing the volume fraction enhances K_{eff} . Furthermore, increasing the temperature at any volume fraction enhances K_{eff} . At T = 50 °C, K_{eff} at φ = 0.05 is 5% higher than the base fluid with at the same temperature, and increasing the volume fraction up to 0.8 enhances K_{eff} by 25.1% compared with the base fluid at the same temperature, showing the considerable contribution of temperature and volume fraction in K_{eff} . At higher volume fractions, particles form larger clusters which help further increase in K_{eff} by transporting heat more efficiently. Increasing temperature leads to a higher intensity of nanoparticles Brownian motion and more collisions between the fluid molecules and nanoparticles results in a higher K_{eff} .

Table 5 presents the changes in K_{eff} for different temperatures and concentrations. It is evident that the enhancement of the temperature and the volume fraction enhance K_{eff} . Furthermore, the volume fraction is more effective than the temperature. The impact of temperature is low at small volume fractions and becomes more effective for a higher volume fraction.

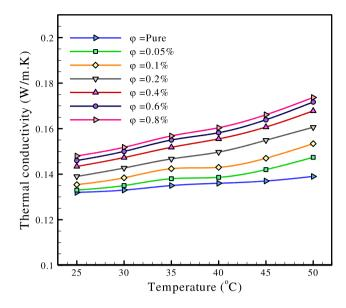


Fig. 4. The variation of K_{eff} in terms of temperature for different volume fractions.

Variation of	K _{eff} for differen	t temperature a	nd volume fract	ion.		
T(°C) φ(%)	25	30	35	40	45	50
0.05	0.75	1.48	2.17	2.86	3.52	4.79
0.1	1.48	1.46	2.13	2.10	3.40	3.95
0.2	4.26	1.86	2.73	2.30	5.77	6.17
0.4	1.40	1.37	1.99	3.21	2.50	1.82
0.6	2.05	1.67	2.58	1.89	1.84	3.51
0.8	1.35	1.32	0.64	0.63	2.40	1.72

5.2. Temperature effect

Table 6

Fig. 4 shows the variation of K_{eff} against temperature for different concentrations. For $\varphi = 0$, temperature increment from 25 °C to 50 °C results in the enhancement of K_{eff} by 5.03%. The highest increase in K_{eff} happens at T = 50 °C. At $\varphi = 0.05\%$ and T = 50 °C, K_{eff} is 4.79% higher than that for the base fluid. At $\varphi = 0.1\%$, temperature increment from 25 °C to 50 °C enhances K_{eff} by 2.22%–8.55% compared with the base fluid; put differently, the addition of 0.1% nanoparticles enhances K_{eff} by 8.55% compared with the base fluid. At $\varphi = 0.2\%$, increasing the temperature from 25 °C to 50 °C enhances K_{eff} by 6.38% to 14.19% compared with the base fluid. At $\varphi = 0.4\%$, by increasing the temperature from 25 °C to 50 °C enhances K_{eff} by 9.58% to 15.75% compared with the base fluid. At $\varphi = 0.6\%$, increasing the temperature from 25 °C to 50 °C enhances by 7.60% to 15.75% compared with the base fluid. At $\varphi = 0.6\%$, increasing the temperature from 25 °C to 50 °C enhances K_{eff} by 9.58% to 18.71% compared with the base fluid. Nanoparticles motion is promoted at higher temperatures, enhancing K_{eff} as a result of more impacts between the nanoparticles atoms surface and the fluid molecules. The enhancement of K_{eff} with increasing the temperature and volume fraction corresponds to the weakened intermolecular bonds at fluid layers and also the increased Brownian motion and impacts between the nanoparticles. Simultaneously, by increasing the temperature and volume fraction, the effects of the Brownian motion and particle clustering are combined, considerably enhancing K_{eff} . Given that the Brownian motion is more effective at higher temperatures, the impact of the volume fraction on the thermal conductivity is amplified at higher temperatures.

5.3. Sonication time effect

Three different durations of sonication are tried for each volume fraction at various temperatures. Interestingly, the sonication time is found not to have any impact on K_{eff} , which is due to the nanoparticles being oxides (See Table 6).

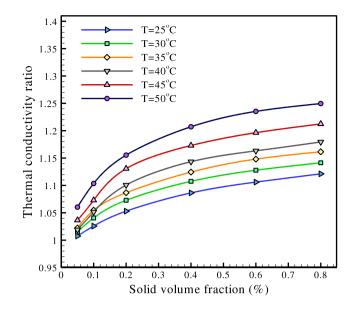


Fig. 5. Thermal conductivity ratio in terms of volume fraction at various temperatures.

6. Results and discussion on thermal conductivity ratio

6.1. Volume fraction effect

Fig. 5 shows the variation of thermal conductivity ratio at different temperatures of 30 °C, 35 °C, 40 °C, 45 °C, and 50 °C. A higher thermal conductivity ratio is achieved for a higher volume fraction and the largest thermal conductivity ratio corresponds to $\varphi = 0.8\%$ and T = 50 °C. Increasing the volume fraction impacts clustering while increasing the temperature affects the Brownian motion and the fluid layer mixture, enhancing the thermal conductivity. The temperature becomes more effective as the volume fraction increases, given a higher Brownian random motion of nanoparticles. The highest increase corresponds to the largest volume fraction. It is deduced that increasing the nanoparticle concentration enhances the thermal conductivity ratio. Note that nanoparticles concentration is not to be increased to the point where it results in sedimentation and precipitation.

6.2. Temperature effect

Thermal conductivity ratio is plotted in Fig. 6 against temperature at different volume fractions. At any volume fraction, increasing the temperature is associated with increased Thermal conductivity ratio. Temperature enhancement influences the Brownian motion and nanoparticles clustering in nano-lubricant, amplifying the influence of temperature. The enhancement of thermal conductivity ratio with increased temperature is negligible at low volume fractions as a result of limited Brownian motion at such volume fractions. However, clustering takes place at larger volume fractions given that more nanoparticles are available in the fluid. This allows for a more efficient heat transport through the solid phase, enhancing the thermal conductivity. Nanoparticles motion is promoted at higher temperatures, enhancing the thermal conductivity ratio between the atoms surface and the fluid molecules. Therefore, the maximum Thermal conductivity ratio was observed at T = 50 °C and $\varphi = 0.8\%$.

6.3. Develop a new model

As mentioned, the existed analytical equations cannot estimate K_{eff} of the proposed nano-lubricant at different volume fractions and temperatures. Therefore, an equation is developed to determine K_{eff} of ZnO-MWCNT/Engine oil (SAE 10W40) nano-lubricant as a function of temperature range from 25 °C to 50 °C and volume fraction range from 0.05% to 0.8%. The equation is developed based on curve fitting method in Sigma Plot 12.3 as:

$$\frac{k_{\rm nf}}{k_{\rm bf}} = 1.5085 + ((-0.8377) + \phi^{(-0.0135)}) \times ((-0.2879) + T^{(0.0273)}) \times \exp((\phi^{(-1.3715)}) - (\phi^{(-1.3716)}) + (T^{(0.2744)}))$$
(2)

The R_{sqr} value of the obtained correlation is almost 0.98.

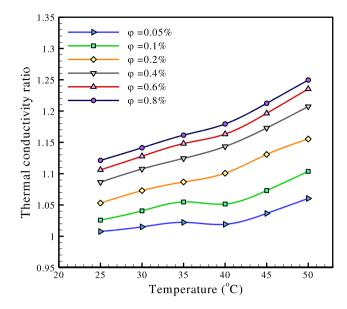


Fig. 6. The variation of thermal conductivity ratio as a function of temperature for different volume fractions.

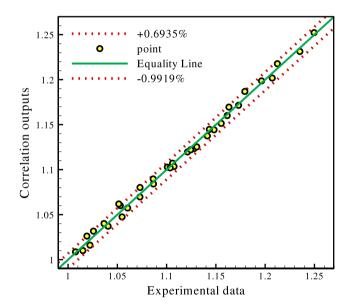


Fig. 7. The calculated Dev between the correlated and experimental data for different volume fractions and temperatures.

To evaluate the developed equation, the margin of deviation between the results of experimental data and the developed equation is obtained using the following equation:

$$Dev = \left\lfloor \frac{k_{Exp} - k_{Pred}}{k_{Exp}} \right\rfloor \times 100\%$$
(3)

Fig. 7 illustrates the calculated *Dev* between the experimental data and the output results from Eq. (2) for different produced volume fractions and temperatures. As shown, all the points are located close to the developed line, showing the satisfying accuracy of the relationship. Moreover, maximum *Dev* is less than 1%.

6.4. Comparison of the experimental data with the outputs of the developed correlation

Fig. 8 compares the results of model outputs with experimental data at each temperature. The advantage of these diagrams is to specify the difference between the model outputs and experimental results in every test.

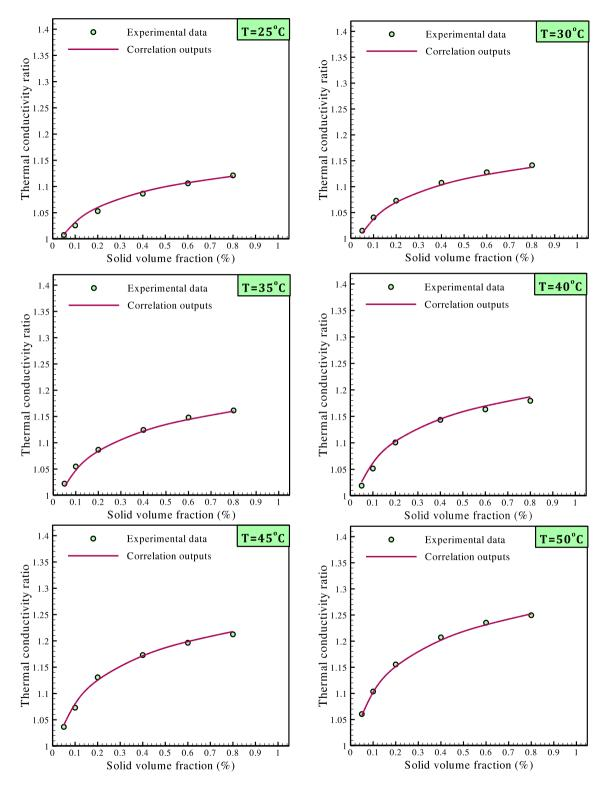


Fig. 8. Comparison of experimental data with the results of the developed correlation at different temperatures.

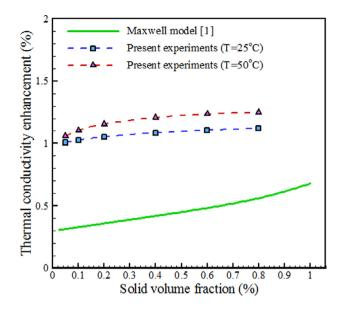


Fig. 9. Comparison between the thermal conductivity of the nanofluid and the Maxwell model [1].

6.5. Comparison with theoretical models

As mentioned earlier, the Maxwell relationship, based on the effective medium theory [1], is one of the most applied relationships for K_{eff} prediction of nanofluids containing spherical particles. Fig. 9 shows a comparison between the thermal conductivity of the proposed nanofluid and the Maxwell equation [1]. As displayed, the Maxwell equation is not capable to determine the thermal conductivity of ZnO-MWCNT/Engine oil showing a significant disagreement since the Maxwell equation was proposed for fluids containing micrometer or millimeter scale particles which shows the importance of developing a new correlation.

7. Conclusion

Thermal conductivity of a novel hybrid nano-lubricant, i.e. ZnO-MWCNT/Engine oil (SAE 10W40), was evaluated at different volume fractions and temperatures experimentally to develop a prediction correlation. The results obtained from this study are as follows:

- A higher Thermal conductivity is achieved for a higher volume fraction and temperature.
- The maximum thermal conductivity ratio produced in 0.8% Vol and 50 °C temperature.
- A new relationship was developed to determine the thermal conductivity of the proposed nano-lubricant.
- The maximum deviation margin between the outputs of the developed relationship and the experimental outputs was less than 1%.
- Maxwell model is not able to forecast the thermal conductivity of the proposed nano-lubricant given the substantial difference.
- The results of this study according to the previous works [15–59] provide guidelines for engineers for simulation of nanofluids.

Acknowledgments

This research is partially supported by the Technical Innovation Project of Hubei Province (no. 2017AAA133), Hubei Superior and Distinctive Discipline Group of "Mechatronics and Automobiles" (no. XKQ2018002).

References

- [1] J.C. Maxwell, A Treatise on Electricity and Magnetism, second ed., Clarendon Oxford, 1881.
- [2] A.A.A.A. Al-Rashed, R. Ranjbarzadeh, S. Aghakhani, M. Soltanimehr, M. Afrand, T.K. Nguyen, Entropy generation of boehmite alumina nanofluid flow through a minichannel heat exchanger considering nanoparticle shape effect, Physica A 521 (2019) 724–736.
- [3] A.A.A.A. Al-Rashed, Optimization of heat transfer and pressure drop of nano-antifreeze using statistical method of response surface methodology, Physica A 521 (2019) 531–542.

- [4] A.A.A. Al-Rashed, Investigating the effect of alumina nanoparticles on heat transfer and entropy generation inside a square enclosure equipped with two inclined blades under magnetic field, Int. J. Mech. Sci. 152 (2019) 312–328.
- [5] A.A.A.A. Al-Rashed, K. Kalidasan, L. Kolsi, A. Aydi, E.H. Malekshah, A.K. Hussein, P. Rajesh Kanna, Three-dimensional investigation of the effects of external magnetic field inclination on laminar natural convection heat transfer in CNT-water nanofluid filled cavity, J. Molecular Liquids 252 (2018) 454–468.
- [6] A.A.A.A. Al-Rashed, L. Kolsi, K. Kalidasan, E.H. Malekshah, M.N. Borjini, P.R. Kanna, Second law analysis of natural convection in a CNT-water nanofluid filled inclined 3D cavity with incorporated ahmed body, Int. J. Mech. Sci. 130 (2017) 399–415.
- [7] A.A.A.A. Al-Rashed, L. Kolsi, H.F. Oztop, A. Aydi, E.H. Malekshah, N. Abu-Hamdeh, M.N. Borjini, 3D magneto-convective heat transfer in CNT-nanofluid filled cavity under partially active magnetic field, Physica E Low-Dimens. Syst. Nanostruct. 99 (2018) 294–303.
- [8] A.A.A.A. Al-Rashed, A. Shahsavar, S. Entezari, M.A. Moghimi, S.A. Adio, T.K. Nguyen, Numerical investigation of non-Newtonian water-CMC/CuO nanofluid flow in an offset strip-fin microchannel heat sink: Thermal performance and thermodynamic considerations, Appl. Therm. Eng. 155 (2019) 247–258.
- [9] A.A.A.A. Al-Rashed, A. Shahsavar, O. Rasooli, M.A. Moghimi, A. Karimipour, M.D. Tran, Numerical assessment into the hydrothermal and entropy generation characteristics of biological water-silver nano-fluid in a wavy walled microchannel heat sink, Int. Commun. Heat Mass Transfer 104 (2019) 118–126.
- [10] S. Siddiqa, N. Begum, M.A. Hossain, R.S.R. Gorla, A.A.A. Al-Rashed, Two-phase natural convection dusty nanofluid flow, Int. J. Heat Mass Transfer 118 (2018) 66-74.
- [11] M. Afrand, E. Abedini, H. Teimouri, How the dispersion of magnesium oxide nanoparticles effects on the viscosity of water-ethylene glycol mixture: experimental evaluation and correlation development, Physica E Low-Dimens. Syst. Nanostruct. 87 (2017) 273–280.
- [12] M. Akbari, M. Afrand, A. Arshi, A. Karimipour, An experimental study on rheological behavior of ethylene glycol based nanofluid: proposing a new correlation as a function of silica concentration and temperature, J. Molecular Liquids 233 (2017) 352–357.
- [13] A.A. Alrashed, A. Karimipour, S.A. Bagherzadeh, M.R. Safaei, M. Afrand, Electro-and thermophysical properties of water-based nanofluids containing copper ferrite nanoparticles coated with silica: Experimental data, modeling through enhanced ANN and curve fitting, Int. J. Heat Mass Transfer 127 (2018) 925–935.
- [14] A. Asadi, M. Asadi, A. Rezaniakolaei, L.A. Rosendahl, M. Afrand, S. Wongwises, Heat transfer efficiency of Al₂O₃-MWCNT/thermal oil hybrid nanofluid as a cooling fluid in thermal and energy management applications: An experimental and theoretical investigation, Int. J. Heat Mass Transfer 117 (2018) 474–486.
- [15] G. Cheraghian, Q. Wu, M. Mostofi, M.-C. Li, M. Afrand, J.S. Sangwai, Effect of a novel clay/silica nanocomposite on water-based drilling fluids: Improvements in rheological and filtration properties, Colloids Surf. A 555 (2018) 339–350.
- [16] R.A. Dehkordi, M.H. Esfe, M. Afrand, Effects of functionalized single walled carbon nanotubes on thermal performance of antifreeze: an experimental study on thermal conductivity, Appl. Therm. Eng. 120 (2017) 358–366.
- [17] N.N. Esfahani, D. Toghraie, M. Afrand, A new correlation for predicting the thermal conductivity of ZnO-Ag (50%-50%)/water hybrid nanofluid: An experimental study, Powder Technol. 323 (2018) 367–373.
- [18] M.H. Esfe, M. Bahiraei, M.H. Hajmohammad, M. Afrand, Rheological characteristics of MgO/oil nanolubricants: experimental study and neural network modeling, Int. Commun. Heat Mass Transfer 86 (2017) 245–252.
- [19] M.H. Esfe, K. Motahari, E. Sanatizadeh, M. Afrand, H. Rostamian, M.R.H. Ahangar, Estimation of thermal conductivity of CNTs-water in low temperature by artificial neural network and correlation, Int. Commun. Heat Mass Transfer 76 (2016) 376–381.
- [20] A. Ghasemi, M. Hassani, M. Goodarzi, M. Afrand, S. Manafi, Appraising influence of COOH-MWCNTs on thermal conductivity of antifreeze using curve fitting and neural network, Physica A 514 (2019) 36–45.
- [21] F. Izadi, R. Ranjbarzadeh, R. Kalbasi, M. Afrand, A new experimental correlation for non-Newtonian behavior of COOH-DWCNTs/antifreeze nanofluid, Physica E Low-Dimens. Syst. Nanostruct. 98 (2018) 83–89.
- [22] H. Khodadadi, S. Aghakhani, H. Majd, R. Kalbasi, S. Wongwises, M. Afrand, A comprehensive review on rheological behavior of mono and hybrid nanofluids: Effective parameters and predictive correlations, Int. J. Heat Mass Transfer 127 (2018) 997–1012.
- [23] A.A. Nadooshan, M.H. Esfe, M. Afrand, Evaluation of rheological behavior of 10W40 lubricant containing hybrid nano-material by measuring dynamic viscosity, Physica E Low-Dimens. Syst. Nanostruct. 92 (2017) 47–54.
- [24] A.A. Nadooshan, H. Eshgarf, M. Afrand, Measuring the viscosity of Fe₃O₄-MWCNTs/EG hybrid nanofluid for evaluation of thermal efficiency: Newtonian and non-Newtonian behavior, J. Molecular Liquids 253 (2018) 169–177.
- [25] A.A. Nadooshan, H. Eshgarf, M. Afrand, Evaluating the effects of different parameters on rheological behavior of nanofluids: A comprehensive review, Powder Technol. (2018).
- [26] P.M. Nafchi, A. Karimipour, M. Afrand, The evaluation on a new non-Newtonian hybrid mixture composed of TiO₂/ZnO/EG to present a statistical approach of power law for its rheological and thermal properties, Physica A 516 (2019) 1–18.
- [27] R. Ranjbarzadeh, A. Akhgar, S. Musivand, M. Afrand, Effects of graphene oxide-silicon oxide hybrid nanomaterials on rheological behavior of water at various time durations and temperatures: Synthesis, preparation and stability, Powder Technol. 335 (2018) 375–387.
- [28] R. Ranjbarzadeh, A.M. Isfahani, M. Afrand, A. Karimipour, M. Hojaji, An experimental study on heat transfer and pressure drop of water/graphene oxide nanofluid in a copper tube under air cross-flow: Applicable as a heat exchanger, Appl. Therm. Eng. 125 (2017) 69–79.
- [29] R. Ranjbarzadeh, A. Karimipour, M. Afrand, A.H.M. Isfahani, A. Shirneshan, Empirical analysis of heat transfer and friction factor of water/graphene oxide nanofluid flow in turbulent regime through an isothermal pipe, Appl. Therm. Eng. 126 (2017) 538–547.
- [30] R. Ranjbarzadeh, A. Moradikazerouni, R. Bakhtiari, A. Asadi, M. Afrand, An experimental study on stability and thermal conductivity of water/silica nanofluid: Eco-friendly production of nanoparticles, J. Cleaner Prod. 206 (2019) 1089–1100.
- [31] K. Sepyani, M. Afrand, M.H. Esfe, An experimental evaluation of the effect of ZnO nanoparticles on the rheological behavior of engine oil, J. Molecular Liquids 236 (2017) 198–204.
- [32] E. Shahsavani, M. Afrand, R. Kalbasi, Experimental study on rheological behavior of water-ethylene glycol mixture in the presence of functionalized multi-walled carbon nanotubes, J. Therm. Anal. Calorim. 131 (2018) 1177-1185.
- [33] E. Shahsavani, M. Afrand, R. Kalbasi, Using experimental data to estimate the heat transfer and pressure drop of non-Newtonian nanofluid flow through a circular tube: applicable for use in heat exchangers, Appl. Therm. Eng. 129 (2018) 1573–1581.
- [34] M. Afrand, Experimental study on thermal conductivity of ethylene glycol containing hybrid nano-additives and development of a new correlation, Appl. Therm. Eng. 110 (2017) 1111-1119.
- [35] S. Rostami, A.A. Nadooshan, A. Raisi, An experimental study on the thermal conductivity of new antifreeze containing copper oxide and graphene oxide nano-additives, Powder Technol. 345 (2019) 658–667.
- [36] M.R. Safaei, A. Hajizadeh, M. Afrand, C. Qi, H. Yarmand, N.W.B.M. Zulkifli, Evaluating the effect of temperature and concentration on the thermal conductivity of ZnO-TiO₂/EG hybrid nanofluid using artificial neural network and curve fitting on experimental data, Physica A 519 (2019) 209–216.
- [37] M.H. Esfe, S. Esfandeh, M.K. Amiri, M. Afrand, A novel applicable experimental study on the thermal behavior of SWCNTs (60%)-MgO (40%)/EG hybrid nanofluid by focusing on the thermal conductivity, Powder Technol. 342 (2019) 998–1007.

- [38] Z. Aparna, M. Michael, S. Pabi, S. Ghosh, Thermal conductivity of aqueous Al₂O₃/Ag hybrid nanofluid at different temperatures and volume concentrations: An experimental investigation and development of new correlation function, Powder Technol. 343 (2019) 714–722.
- [39] D. Toghraie, V.A. Chaharsoghi, M. Afrand, Measurement of thermal conductivity of ZnO-TiO₂/EG hybrid nanofluid, J. Therm. Anal. Calorim. 125 (2016) 527–535.
- [40] N.N. Esfahani, D. Toghraie, M. Afrand, A new correlation for predicting the thermal conductivity of ZnO-Ag (50%-50%)/water hybrid nanofluid: An experimental study, Powder Technol. 323 (2018) 367–373.
- [41] M.H. Esfe, W.-M. Yan, M. Akbari, A. Karimipour, M. Hassani, Experimental study on thermal conductivity of DWCNT-ZnO/water-EG nanofluids, Int. Commun. Heat Mass Transfer 68 (2015) 248–251.
- [42] M.H. Esfe, S. Esfandeh, S. Saedodin, H. Rostamian, Experimental evaluation sensitivity analyzation and ANN modeling of thermal conductivity of ZnO-MWCNT/EG-water hybrid nanofluid for engineering applications, Appl. Therm. Eng. 125 (2017) 673–685.
- [43] M.H. Esfe, A.A.A. Arani, M. Firouzi, Empirical study and model development of thermal conductivity improvement and assessment of cost and sensitivity of EG-water based SWCNT-ZnO (30%: 70%) hybrid nanofluid, J. Molecular Liquids 244 (2017) 252–261.
- [44] A. Asadi, M. Asadi, A. Rezaniakolaei, L.A. Rosendahl, M. Afrand, S. Wongwises, Heat transfer efficiency of Al₂O₃-MWCNT/thermal oil hybrid nanofluid as a cooling fluid in thermal and energy management applications: An experimental and theoretical investigation, Int. J. Heat Mass Transfer 117 (2018) 474-486.
- [45] S.S. Harandi, A. Karimipour, M. Afrand, M. Akbari, A. D'Orazio, An experimental study on thermal conductivity of F-MWCNTs-Fe₃O₄/EG hybrid nanofluid: effects of temperature and concentration, Int. Commun. Heat Mass Transfer 76 (2016) 171–177.
- [46] M. Safi, A. Ghozatloo, N.M. Shariaty, A. Hamidi, Preparation of MWNT/TiO₂ nanofluids and study of its thermal conductivity and stability, 2014.
- [47] M. Farbod, A. Ahangarpour, Improved thermal conductivity of Ag decorated carbon nanotubes water based nanofluids, Phys. Lett. A 380 (2016) 4044–4048.
- [48] M.H. Esfe, M.R.H. Ahangar, D. Toghraie, M.H. Hajmohammad, H. Rostamian, Tourang, Designing artificial neural network on thermal conductivity of Al₂O₃-water-EG (60%-40%) nanofluid using experimental data, J. Therm. Anal. Calorim. 126 (2) (2016) 837–843.
- [49] M.H. Esfe, P.M. Behbahani, A.A.A. Arani, M.R. Sarlak, Thermal conductivity enhancement of SiO₂-MWCNT (85: 15%)-EG hybrid nanofluids, J. Therm. Anal. Calorim. 128 (1) (2017) 249–258.
- [50] M.H. Esfe, S. Esfandeh, S. Saedodin, H. Rostamian, Experimental evaluation, sensitivity analyzation and ANN modeling of thermal conductivity of ZnO-MWCNT/EG-water hybrid nanofluid for engineering applications, Appl. Therm. Eng. 125 (2017) 673–685.
- [51] M.H. Esfe, H. Rostamian, D. Toghraie, W.M. Yan, Using artificial neural network to predict thermal conductivity of ethylene glycol with alumina nanoparticle, J. Therm. Anal. Calorim. 126 (2) (2016) 643–648.
- [52] S.H. Rostamian, M. Biglari, S. Saedodin, M.H. Esfe, An inspection of thermal conductivity of CuO-SWCNTs hybrid nanofluid versus temperature and concentration using experimental data, ANN modeling and new correlation, J. Molecular Liquids 231 (2017) 364–369.
- [53] M.H. Esfe, The investigation of effects of temperature and nanoparticles volume fraction on the viscosity of copper oxide-ethylene glycol nanofluids, Period. Polytech. Chem. Eng. 62 (2018) 43–50.
- [54] M.H. Esfe, A.A.A. Arani, R.S. Badi, M. Rejvani, ANN modeling, cost performance and sensitivity analyzing of thermal conductivity of DWCNT-SiO₂/EG hybrid nanofluid for higher heat transfer, J. Therm. Anal. Calorim. 131 (2018) 2381–2393.
- [55] M.H. Esfe, Designing an artificial neural network using radial basis function (RBF-ANN) to model thermal conductivity of ethylene glycol-water-based TiO₂ nanofluids, J. Therm. Anal. Calorim. 127 (2017) 2125–2131.
- [56] M.H. Esfe, M.H. Hajmohammad, P. Razi, M.R.H. Ahangar, A.A.A. Arani, The optimization of viscosity and thermal conductivity in hybrid nanofluids prepared with magnetic nanocomposite of nanodiamond cobalt-oxide (ND-Co₃O₄) using NSGA-II and RSM, Int. Commun. Heat Mass Transfer 79 (2016) 128–134.
- [57] M.H. Esfe, S. Saedodin, M. Biglari, H. Rostamian, Experimental investigation of thermal conductivity of CNTs-Al₂O₃/water: a statistical approach, Int. Commun. Heat Mass Transfer 69 (2015) 29–33.
- [58] M.H. Esfe, M.H. Hajmohammad, Thermal conductivity and viscosity optimization of nanodiamond-Co₃O₄/EG (40: 60) aqueous nanofluid using NSGA-II coupled with RSM, J. Molecular Liquids 238 (2017) 545–552.
- [59] M.H. Esfe, S. Esfandeh, M. Rejvani, Modeling of thermal conductivity of MWCNT-SiO₂ (30: 70%)/EG hybrid nanofluid, sensitivity analyzing and cost performance for industrial applications, J. Therm. Anal. Calorim. 131 (2018) 1437–1447.