



# Article Diverse in Local, Overlapping in Official Medical Botany: Critical Analysis of Medicinal Plant Records from the Historic Regions of Livonia and Courland in Northeast Europe, 1829–1895

Julia Prakofjewa <sup>1</sup>, Martin Anegg <sup>1</sup>, Raivo Kalle <sup>2,\*</sup>, Andra Simanova <sup>3,4</sup>, Baiba Prūse <sup>1</sup>, Andrea Pieroni <sup>2,5</sup>, and Renata Sõukand <sup>1</sup>

- <sup>1</sup> Department of Environmental Sciences, Informatics and Statistics, Ca' Foscari University of Venice, Via Torino 155, Mestre, 30172 Venezia, Italy; yuliya.prakofyeva@unive.it (J.P.); martin.anegg@gmx.at (M.A.); baiba.pruse@unive.it (B.P.); renata.soukand@unive.it (R.S.)
- <sup>2</sup> University of Gastronomic Sciences, Piazza Vittorio Emanuele II 9, 12042 Pollenzo, Italy; a.pieroni@unisg.it
- <sup>3</sup> Department of Latvian and Baltic Studies, University of Latvia, Visvalža Str. 4a, LV-1050 Riga, Latvia; andra.simanova@inbox.lv
- <sup>4</sup> Institute for Environmental Solutions, "Lidlauks", Priekuļi Parish, LV-4126 Cēsis, Latvia
- <sup>5</sup> Medical Analysis Department, Tishk International University, 100 Meter Street & Mosul Road, Erbil 44001, Iraq
- \* Correspondence: raivo.kalle@mail.ee

Abstract: Works on historical ethnobotany can help shed light on past plant uses and humankind's relationships with the environment. We analyzed medicinal plant uses from the historical regions of Livonia and Courland in Northeast Europe based on three studies published within the 19th century by medical doctors researching local ethnomedicine. The sources were manually searched, and information extracted and entered into a database. In total, there were 603 detailed reports of medicinal plant use, which refer to 219 taxa belonging to 69 families and one unidentified local taxon. Dominant families were Asteraceae (14%), Solanaceae (7%), Rosaceae (6%), and Apiaceae (5%). The majority of use reports were attributed to the treatment of four disease categories: digestive (24%), skin (22%), respiratory (11%), and general (11%). The small overlapping portion (14 taxa mentioned by all three authors and another 27 taxa named by two authors) contained a high proportion of taxa (46%) mentioned in Dioscorides, which were widespread during that period in scholarly practice. Despite the shared flora, geographical vicinity, and culturally similar backgrounds, the medicinal use of plants in historical Courland and Livonia showed high biocultural diversity and reliance on wild taxa. We encourage researchers to study and re-evaluate the historical ethnobatinical literature and provide some suggestions on how to do this effectively.

**Keywords:** historical ethnobotany; local ecological knowledge; old herbals; scholarly medicine; Livonia; Courland

# 1. Introduction

Historical ethnobotanical research has recently become an area of growing importance for researchers. The analysis of such data provides the grounds for a better understanding of how the Local Ecological Knowledge (LEK) of societies evolved over time, how these societies have used (local) plants, and how they have interacted with the environment and its components [1–4]. Nevertheless, comparing historical and contemporary data is not as easy as it may appear because of changes in the social, cultural, and socio-economic conditions of the studied societies [5]. However, investigators should continue the current trend of systemizing historical data collected by representatives of diverse scientific fields and extract the local ecological knowledge for future analysis [6,7].



Citation: Prakofjewa, J.; Anegg, M.; Kalle, R.; Simanova, A.; Prūse, B.; Pieroni, A.; Sõukand, R. Diverse in Local, Overlapping in Official Medical Botany: Critical Analysis of Medicinal Plant Records from the Historic Regions of Livonia and Courland in Northeast Europe, 1829–1895. *Plants* **2022**, *11*, 1065. https://doi.org/10.3390/ plants11081065

Academic Editor: Ana Maria Carvalho

Received: 8 March 2022 Accepted: 10 April 2022 Published: 13 April 2022

**Publisher's Note:** MDPI stays neutral with regard to jurisdictional claims in published maps and institutional affiliations.



**Copyright:** © 2022 by the authors. Licensee MDPI, Basel, Switzerland. This article is an open access article distributed under the terms and conditions of the Creative Commons Attribution (CC BY) license (https:// creativecommons.org/licenses/by/ 4.0/). Historical texts on plant use date back to around 3100 BC. One text from the common era is "*De Materia Medica*" [8], written by Greek physician Pedanius Dioscorides (AD 40–90), which inspired the medicine of that period and influenced many herbals published in the second half of the second millennium and especially earlier in the Middle Ages. During that period, herbal texts and recipe books were used as a standard means of creating knowledge about the medicinal usages of plants available. In the 19th century, inspired by Swedish botanist Carl von Linné (1707–1778), the gathering of local ethnomedicinal knowledge became popular, especially in the Nordic hemisphere. Such collections were also sometimes analyzed and published, inspiring future ethnobotanical research [6,9–11]. Such books, in addition to doctors and pharmacies, were important resources for the literate population for acquiring knowledge of simpler and more affordable medicines, and they contained, among local uses, traces of Dioscorides's work. Leonti et al. [12–14] clearly demonstrated that in Italy the influence of the doctor and naturalist Pietro Andrea Mattioli's (1501–1577) work is still apparent in studies from the last few decades: up to 20% can be traced back to Mattioli, and thus also, Dioscorides [14].

Although historical materials may be of crucial significance for understanding the evolution of local ecological knowledge, special attention needs to be given to the background and conditions in which the works were complied. Sōukand et al. [15] presented an example of a specific taxon (*Epilobium angustifolium*) that through confusion created by the existence of multiple concurrent names for the same species, incorrect translations, and illustrations supporting the transfer of usages from other species, led to a chain of misunderstandings and misinterpretations. In addition, not only the nomenclature of plants, but also disease names, change over time and specific knowledge is needed for interpretation. Therefore, special care needs to be taken in analyzing historical publications.

#### 1.1. Background

While digitizing the German-language literature containing Local Ecological Knowledge of the 19th century for a database [16], as a practical part of the Master's thesis of the second author [17], we selected three scientifically sound and valuable ethnobotanical works published in German on neighboring Livonia and Courland [18–20], which we consider to be the first summary studies on folk herbal medicine in that region.

Dr. Johann Wilhelm Ludwig von Luce's (1756–1842) book "Heilmittel der Ehsten auf der Insel Oesel" (Remedies of the Estonians of Oesel Island), which was issued in 1829 in Pernau (Pärnu) [18], presents an original study on the local ethnomedicine of the island (currently Saaremaa). Having worked on the island for 38 years, first as a pastor and later as a doctor, Luce presented on 159 pages his own experiments as well as the local ethnomedical knowledge. Although his earlier book (in 1823) "Topographische Nachrichten von der Insel Oesel, in medicinischer und ökonomischer Hinsicht" (Topographical News from the Island of Oesel, in Medical and Economic Terms) [21] already contained the plant uses described in his earlier publication, we decided to focus our analysis only on the later publication as it is more voluminous.

Luce came to Saaremaa from Germany in 1781 as a pastor. After the tragic death of his wife, he returned to Germany to study medicine in 1789–1792. In 1801, he defended his doctor's exam in St. Petersburg and after that became a practicing doctor in Saaremaa. His knowledge of botany was profound and his contribution to the scientific discipline is acknowledged by the presence of his own botanical author abbreviation. He wrote his book in order to share his experiences with local ecological knowledge, making it available to a wider audience [18,22]. He divided his book into chapters covering mineral, herbal (including pharmaceuticals herbs), animal, instrumental (also bloodletting, steam baths, and massage), and fantastic (magical rituals) components of respective remedies. All the reports were gathered almost exclusively on Oesel, although it has often been cited as reflecting data covering the whole of Estonia.

Jewish doctor Emil Aronson's (1863–1942) article "Ueber die Volksheilmittel der Letten" (On the Folk Remedies of the Latvians), which was issued in 1891, is a 19-page-long contribu-

tion to the 19th volume of the journal "Magazin lettisch-literarischen Gesellschaft" (Magazine of the Latvian Literature Society) [19]. He explained the need for his work by citing the lack of Latvian data outlined in the doctoral dissertation of Dr. Wassily Demitsch (Василий Федорович Демич) (1858–1930), "Literärische Studien über die wichtigsten russischen Volksheilmittel aus dem Pflanzenreiche" (Literary Studies about the Most Important Russian Folk Remedies from the Plant Kingdom), which the latter defended at the University of Dorpat (Tartu) in 1888 [23]. Aronson studied medicine at the same university. In addition, he followed the structure of Luce's book: sorted his own article by type of medicine, categorizing them into mineral, herbal, animal constituents, and applications. The data presented by Aronson originated almost exclusively from Libau (currently Liepāja), where his own doctor's office was located, although he presented the data as filling the gap for Latvia in general. Aronson sometimes compared his results with those of Luce and Demitsch or referred to them for additional information.

In the foreword to his work, Aronson acknowledged the importance of documenting lay uses without any prejudice or contempt. Aronson wanted to show that, although most usages are superstition- or curiosity-driven, some could still be useful for contemporary medicinal science, and thus, there is the need to identify the good ones. He considered local medicines affordable and obtainable by everyone, while their effectiveness was supported by local beliefs and culture. Aronson did not provide any local names for plants or diseases. In 1893, he relocated to Dallas, USA, where he became a pioneer in public health.

Latvian medical student Jēkabs Alksnis's (1870–1957) article "*Materialien zur lettischen* Volksmedizin" (Materials on Latvian Folk Medicine) [20] was issued in 1894 in the fourth yearbook of the University of Dorpat (Tartu), "Historische Studien aus dem pharmakologischen Institute der kaiserlichen Universität Dorpat" (Historical Studies from the Pharmacological Institute of the Imperial University of Dorpat). Alksnis studied in Tartu from 1890 to 1895. In the preface of the article, he mentions that he started this work at the request of Professor Eduard Rudolf Kobert (1854–1918), who also instructed and advised him. Alksnis apologizes for leaving a lot of material out of this work because of the length limit of the article, which was 117 pages long. It was mainly a summary translation into German of information from Latvian and Russian sources. For example, he translated with the permission of folklorist and poet Fricis Brīvzemnieks [Fricis Treilands] (1846–1907), a chapter on incantations from a book issued in 1881 in the Russian language "Труды Этнографического отдела, Материалы по этнографии латышского племени" (Proceedings of the Ethnographic Department, Materials on the Ethnography of the Latvian Tribe). In addition, he used many newspapers, such as the supplement newspaper "Dienas Lapa", which published Latvian ethnographic writings. In the same newspaper, he published a call in 1892 for the collection of folk medicine and provided recommendations on how to collect data correctly [24]. Alksnis added many of his own experiences and mentions the names of other doctors, one sent him dried plant samples (Dr. P. Kalniņš) and another helped him to describe folk diseases (Dr. Raphael). The plants sent by Dr. P. Kalninš were identified later by a botanist named Dr. Johannes Christoph Klinge. Alksnis also used folk medicine material from the Riga Latvian Society, which was sent to the society or collected by members of the society themselves.

It was not until 1898, however, that Alksnis published previously unpublished materials held by the Riga Latvian Society [25]. However, we have not analyzed this data in the present work, since at that time, general research on Latvian folk medicine became more active, and many similar articles began to appear in Latvian. One of these was written by the first Latvian botanist, Jānis Ilsters (1851–1889), who highlighted the use of Latvian folk medicines and folk plant names. His book contains descriptions of plants, yet lacks information about the source, clearly presenting facts from other countries [26]. In addition, he published several appeals to the public to help in reporting plant names and their application in folk medicine [27], but the data he collected were published posthumously in 1891 [28]. However, Ilster's article is not included in the literature cited at the end of Alksnis's article. Also, Riga pharmacist Ernests Birzmanis (Birsmanis) (1860–1900) published a call in 1897 in the newspaper "*Latweeschu Awises*" for the collection of folk medicine to gather information about treatments using plants. However, unlike Alksnis, he also paid attention to folk plant names [29]. Furthermore, he published one of the first Latvian-language books on Latvian medicinal plants [30], in which he indicated the most common folk plant names. He, too, studied at the University of Dorpat (Tartu), where he graduated in 1892 with a Master's degree in pharmacy.

Alksnis outlines the scientific goals of his work as translating existing knowledge from Russian, educating Latvian doctors on local ethnomedicine and promoting the rationalization of drug administration, reflecting the scientific approach in the way his article is organized: background information on a disease is complimented by details on healing practices, drug preparations, and components. He provides local names only for the diseases, and not for the plants. Alksnis's article can be seen as representative, as it covered the entire area inhabited by Latvians in Livonia and Courland. He later worked as a surgeon and was a professor of medicine at the University of Latvia from 1924 to 1944, emigrating to Germany during World War II and after the war to the UK. Today, the work of Alksnis holds great value for Latvian folk medicine history [31].

#### 1.2. Aims of the Work

Dr. Wassily Demitsch's doctoral dissertation was the first scientific study of plants used in folk medicine to summarize areas of Russia. However, as he stated, he reported only a small part of his work, describing only the most popular plants (he had over 65 species on the list). He says that there was a great deal of overlap with ancient Greco-Roman plant uses [23]. Other authors have suggested that there is a high degree of overlap with Hippocrates and Dioscorides in Russian territories [32]. At the same time, Demitsch stressed that doctors with an academic education did not care about or evaluate folk medicine and only relied on active ingredient-based (very expensive) treatments. However, people have prejudices and beliefs that prevent new therapies from being accepted by them. Demitsch notes that it is the cultural background of the community that could help the doctor to better explain to the people what is rational and what is not rational. A few years later, Leopold Glück (1854–1907), a Polish physician and public figure of Jewish descent, also emphasized the need to study the non-rational methods of folk medicine [33]. Thus, at that time, the contribution of general practitioner doctors to the study of folk medicine was significant.

What was also decisive for our choice was the fact that Luce, Aronson, and Alksnis shared a feature in common: they were doctors or medical students. As they lived during the same century and within close proximity to each other, the analysis of their work provides grounds for a detailed comparison. This allows shedding light on the biocultural diversity related to ethnomedicine and provide comparative data for field studies from the region.

The aims of this study are (a) to update and reconcile with current knowledge the identification of plants and diseases, identifying potential mistakes in the initial sources; (b) to compare the local plant uses described by the three authors; and (c) to evaluate the diversity of the sources. We expect to find high biocultural diversity in the three published sources.

## 2. Results

#### 2.1. Disease and Plant Identification

The majority of all medical conditions described in the books could be assigned to specific modern disease categories. There were, however, some exceptions; for example, we assigned *artheibisches Fieber* mentioned by Luce solely to the general fever category, while *rose* mentioned by Alksnis can generally be identified as a skin disease, as there are various types of *rose* according to Luce. Likewise, the symptom *sich verhoben haben/sich verrissen haben/Verreissung*, attributed to "working too hard or with the wrong posture" [18,20], is a common condition described in Estonian folklore [34]. Not having more details to rely on, we interpreted it as indifferent back pain (musculoskeletal disease category).

Plant identification was sometimes a challenge, even though most of the time the authors provided the Latin name of the plant. One such example for Luce is Cnicus serratuloides, which is Cirsium serratuloides according to Plants of the World Online (https: //powo.science.kew.org/, accessed on 7 March 2022). However, it was absent from the local floras, as the study area is outside of its natural range. The Estonian local name did not provide further clarity, and therefore, plant identification was kept at the genus level: Cirsium sp. Another example is Ononis repens, which was identified instead of Ononis spinosa, as given by Luce: O. spinosa does not grow in Saaremaa and according to a book of Estonian folk plant names [35], the term luuderohi is associated with O. repens in the Püha parish in Saaremaa. There are also mistakes outside the same genus, for example: Hippocrepis comosa was re-identified as Argentina anserina, as this taxon does not grow in Saaremaa and it is a clear misidentification by Luce, since the two taxa are visually very similar, while the name *hoolmerohi* was widespread in Kihelkonna parish in Saaremaa for Argentina anserina according to the book of Estonian folk plant names [35]. A difficult case of identification was a plant identified by Luce as Equisetum fragile, as such a name does not exist; however, its German name is *Engelsüß*, local name *rinna rohhi*, and it was used to treat a cough referred to as *Polypodium vulgare*.

The book by Alksnis also contained cases of difficult identification, like *Lappa* and *Lappa tournefortii*. While *Lappa* could refer to *Arctium lappa*, the most common taxon in the region is *Arctium tomentosum*, and the two are not differentiated on the popular level. Thus, we assigned both records to *Arctium* spp. *Thymus chamaedrys* is a wild thyme species in Western Europe, but it does not grow wild in modern-day Latvia, and thus it was re-identified as the local wild thyme *Thymus serpyllum*.

The only instance in which Alksnis confesses to having failed to identify a plant is described as follows: The Latvian people have a disease which they call the "suffocating" or the "choking" (speedejs un schnaudsejs). It is very bad: the sick roll on their beds and tear their hair out in despair "pinched". From this description it follows that we are dealing with colic here. A herb called "speedeja sahle" (i.e., herb against the colic) is said to be very effective against this condition, its Latin name I have not yet been able to determine. [20] (pp. 191–192). We list the plant in our table as an unidentified taxon, but do not consider it in other analyses, unless explicitly named.

Two other taxa in Alksnis's records needed special attention. *Sedum vulgare* is absent in the studied local floras [36–38] and has a single record in Estonia from 1864, the other records only come from Central Europe. Similarly, *Aconitum lycoctonum* has only a few records [37,39]. However, it is not similar enough to the local widespread taxon *Aconitum napellus*, which has blue flowers. Therefore, we identified the two taxa as *Sedum* sp. and *Aconitum* sp., respectively.

Alksnis in particular, but the other two authors as well, sometimes provided only the German name of some household cultivars like *Linde* (lime tree—*Tilia* spp.), *Kohl* (cabbage—*Brassica oleracea* L.), *Pflaumensaft* (plume juice), and *Turmkraut* (tower mustard—*Turritis glabra* L.). Cabbage was identified on the basis of the way in which it was prepared (fermented), as *Brassica oleraceae* L. was the only possible species that was prepared in that way at the time.

We identified some taxa solely to the genus level, which were also not differentiated on the popular level; for example, there are two taxa of *Tilia* growing in the area, of these *Tilia cordata* was most likely used, yet *T. latifolia* is also common, especially in cultivation. Of the four possible *Betula* species growing in the region, the ones most likely used were *B. pendula* and *B. pubescens*.

#### 2.2. Overview of the Reported Taxa and Comparison between the Three Authors

In total, there were 603 detailed reports of medicinal plant use, which refer to 219 taxa belonging to 69 families and one unidentified local taxon (Table 1). The dominant families were Asteraceae (14%), Solonaceae (7%), Rosaceae (6%), and Apiaceae (5%) (Figure 1). The

majority of Detailed Use Report (DUR) was attributed to the treatment of four disease categories: digestive (24%), skin (22%), respiratory (11%), and general (11%).

Table 1. Plants named by all three authors and general disease categories.

Family	Latin Name	Name in the Source	Local Name	Origin of Plant	Luce	Aronson	Alksnis
Acoraceae	Acorus calamus L.	Acorus Calamus		C, W <sup>F</sup>			DIGE, GEUN MUSC
	Atriplex sp.	Atriplex		W, C			SKIN
Amaranthaceae	Beta vulgaris L.	Beta vulgaris		С			DIGE, RESP
	Allium cepa L.	Allium cepa	Sibbulas	С	GEUN	SKIN	GENI, PSYC RESP, SKIN
Amaryllidaceae	Allium sativum L.	Allium sativum	Küislauk	С	DIGE		EAR
7 mai y maaccae	Allium schoenoprasum L.	Allium schoenoprasum		W			RESP
	Alloideae sp.	Allioideae		W			NEUR
	Angelica archangelica L.	radix Angelicae		C <sup>F</sup> , P(?)			DIGE
	Carum carvi L.	Carum carvi	Köömled	W, C, P <sup>F</sup>	DIGE, PCFP		DIGE, ENDO RESP
	Cicuta virosa L.	Cicuta virosa		W <sup>F</sup>			GEUN, NEU SKIN
	Daucus carota L.	Daucus Carota		С			DIGE
	Ferula assa-foetida L.	Ferula asa foetida, Scorodosma foetidum	Tiwistriik	Р	CULT	DIGE	PSYC
Apiaceae	Laserpitium latifolium L.	Laserpitium latifolium		W			DIGE
	Levisticum officinale W.D.J.Koch	Levisticum officinale	Liibstocki rohhi	C <sup>F</sup>	SKIN	GEUN	CARD GEUN MUSC NEUR
	Petroselinum crispum (Mill.) Fuss	Petroselinum crispum		С			DIGE, GEUN SKIN, UROI
	Peucedanum ostruthium (L.) W.D.J.Koch	Peucedanum ostruthium, Radix Imperatoriae		Р			DIGE
	Pimpinella sp.	Pimpinella L.		W	GEUN		CARD
Araliaceae	Hedera helix L.	Hedera helix	Ragga mailase rohhi, lude rohhi	W <sup>F</sup>	MUSC, SKIN		
Asparagaceae	Polygonatum odoratum (Mill.) Druce	Convallaria polygonatum		W <sup>F</sup>			MUSC
Asphodelaceae	Aloe sp.	Aloe		С			DIGE
	Achillea millefolium L.	Achillea millefolium	Raudrohhi	W, C <sup>F</sup>	SKIN	RESP	BLIM, RESI SKIN
Asteraceae	Anthemis arvensis L.	Anthemis arvensis		W			SKIN
	Arctium spp.	Lappa <sup>AL</sup> , Lappa tournefortii <sup>AL</sup> , Arctium Lappa L. <sup>D</sup>		W <sup>F</sup>			NEUR, SKII

Family	Latin Name	Name in the Source	Local Name	Origin of Plant	Luce	Aronson	Alksnis
	Arnica montana L.	<i>Arnica montana</i> <sup>L, AL</sup> , not stated <sup>AR</sup>	Ärratöstmise- haiguse rohhi	P, (W <sup>F</sup> )	MUSC	GEUN, MUSC	DIGE, GEUN MUSC, RESI SKIN
	Artemisia abrotanum L.	Artemisia abrotanum		C <sup>F</sup>			GENI, SKIN
	Artemisia absinthium L.	Artemisia absinthium <sup>L</sup> , Artemisia Absynthium <sup>AL</sup> , Artemisia Absynthium <sup>AR</sup>	Koi rohhi	C, (W <sup>F</sup> )	DIGE, GEUN, SKIN	DIGE, GEUN	DIGE, GEUN PSYC
	Artemisia cina Berg ex Poljakov	Flores cinae		Р		DIGE	DIGE
	Artemisia sieberi Besser	Artemisia sieberi	Ussi rohhi	Р	DIGE		
	Artemisia vulgaris L.	Artemisia vulgaris		W <sup>F</sup>			NEUR
	Calendula officinalis L.	Calendula officinalis	Koltsed aja öied	С	GENI, RESP, SKIN		DIGE
	Cirsium vulgare (Savi) Ten.	Cirsium lanceolatum		W			RESP
	Cota tinctoria (L.) J.Gay	Anthemis tinctoria		W <sup>F</sup>			DIGE
	Centaurea cyanus L.	Centaurea cyanus		W, C <sup>F</sup>			EYE, PSYC RESP, URO
	<i>Helichrysum</i> arenarium (L.) Moench	Helichrysum arenarium		W			SKIN
	Jacobaea vulgaris Gaertn.	Jacobaea vulgaris	Rist hoolmete rohhi	W	GENI		
	Leucanthemum vulgare (Vaill.) Lam.	Chrysanthemum Leucanthemum		W			DIGE, SKIN
	Matricaria chamomilla L.	<i>Matricaria</i> <i>Chamomilla</i> <sup>L</sup> , not stated <sup>AL</sup>	Kummelid	P, C <sup>F</sup>	GEUN	EYE, PCFP, PSYC	CARD, DIG GEUN, PCF
	Solidago virgaurea L.	Solidago virgaurea	Hoolmete rohhi	W <sup>F</sup>	DIGE, SKIN		
	Tanacetum vulgare L.	Tanacetum vulgare	Reinware rohhi, solika rohhi	W, C <sup>F</sup>	DIGE		DIGE
	Taraxacum officinale F.H.Wigg. (coll.)	Taraxacum campylodes <sup>L</sup> , Leontodon Taraxacum AL, AR	Sea öied, sea pima rohhi, sea nuppud, woi rosid	W <sup>F</sup>	SKIN	SKIN	SKIN
	Tussilago farfara L.	Tussilago farfara	Paiso lehhed	W <sup>F</sup>	SKIN		GEUN
Balsaminaceae	Impatiens nolitangere L.	Impatiens tangere noli		W <sup>F</sup>			SKIN
	Alnus glutinosa (L.) Gaertn.	Alnus glutinosa		W			DIGE, SKIN
Betulaceae	Betula spp.	Betula pubescens <sup>L</sup> , Betula alba <sup>AR</sup>	Kasse pu	W, C <sup>F</sup>	BLIM, DIGE	DIGE	DIGE, MUS PFCP, SKIN

Family	Latin Name	Name in the Source	Local Name	Origin of Plant	Luce	Aronson	Alksnis
	Myosotis sp.	Myosotis		W			PSYC
Boraginaceae	Symphytum officinale L.	Symphytum officinale		W <sup>F</sup>			SKIN
	Armoracia rusticana P.Gaertn., B.Mey. & Scherb.	Cochlearia armoracia		C <sup>F</sup>			DIGE
	Berteroa incana (L.) DC.	Berteroa incana		W			PSYC
Brassicaceae	Brassica oleraceae L.	Saures Kohlblatt, sauerer Kohl		С			NEUR
	Cardamine pratensis L.	Cardamine		W			CARD
	Cochlearia officinalis L.	Cochlearia officinalis		Р			CARD
	Raphanus raphanistrum subsp. sativus (L.) Domin	Raphanus niger		W <sup>F</sup>			RESP, MUSC
Campanulaceae	Campanula trachelium L.	Campanula trachelium		W			GEUN
	Cannabis sativa L.	Cannabis sativa		C, (W) <sup>F</sup>			DIGE, RESI
Cannabaceae	Humulus lupulus L.	Humulus lupulus	Hummalad	W, C <sup>F</sup>	DIGE		
Caprifoliaceae	Succisa pratensis Moench	Succisa pratensis <sup>L</sup> , Scabiosa succisa <sub>AL</sub>	Tölbi jurega pibe lehhed, peetri pibe lehhed	W <sup>F</sup>	DIGE, GEUN		DIGE
Capital	Valeriana officinalis L.	Valeriana officinalis	Paldrian, üllekäija rohhi	W <sup>L</sup> , W <sup>F</sup>	DIGE, PFCP	DIGE, GENI, GEUN, NEUR	CARD, DIG PSYC, RESI
	Dianthus deltoides L.	Dianthus deltoides		W			DIGE
	Herniaria glabra L.	Herniaria glabra	Söötreia rohhi	W	SKIN		
Caryophyllaceae	Saponaria officinalis L.	Saponaria officinalis		W, C <sup>F</sup>			PSYC, SKIN
	Silene vulgaris (Moench) Garcke	Silene vulgaris <sup>L</sup> , Silene inflata <sub>AL</sub>	Pöie rohhi	W	UROL		MUSC
	Stellaria media (L.) Vill.	Stellaria media		W			GEUN
Celastraceae	Parnassia palustris L.	Parnassia palustris		W			CARD, GEU
Convolvulaceae	Convolvulus arvensis L.	Convolvulus arvensis <sup>L</sup> , Convolvulus <sup>AL</sup>	Jooksja rohhi, kurre katlad, lippo rohhud, lippo warrekad	W	ENDO		SKIN
	Sedum acre L.	Sedum acre		W <sup>F</sup>			GEUN, MUS
Crassulaceae	Sempervivum globiferum L.	Sempervivum soboliferum		W			EAR
Cucurbitaceae	Cucumis sativus L.	<i>Cucumis sativus</i> L.		С			DIGE
Cupressaceae	Juniperus communis L.	Juniperus		W, (C <sup>F</sup> )			CARD, DIG EAR, RESP SKIN
	Juniperus sabina L.	Sabina		W, (C) <sup>F</sup>			PCFP

Family	Latin Name	Name in the Source	Local Name	Origin of Plant	Luce	Aronson	Alksnis
Cyperaceae	Carex arenaria L.	Carex arenaria		W <sup>F</sup>			GENI, MUSC
Cyperaceae	Carex flava L.	Carex flava		W <sup>F</sup>			RESP
	Equisetum hyemale L.	Equisetum hyemale		W <sup>F</sup>			CARD, GEN
Equisetaceae	Equisetum sp.	Equisetum		W <sup>F</sup>			MUSC
	Equisetum sylvaticum L.	Equisetum sylvaticum	Rammi rohhi	W	DIGE		
	Arctostaphylos uvaursi (L.) Spreng.	Arctostaphylos uvaursi		W <sup>F</sup>			DIGE
	Chimaphila umbellata (L.) Nutt.	Chimaphila umbellata		W			MUSC
	Empetrum nigrum L.	Empetrum nigrum		W, (C <sup>F</sup> )			DIGE, SKIN
Ericaceae	Rhododendron tomentosum Harmaja	Ledum palustre	Käelud	W	SKIN		CARD, GEUI MUSC, RESI SKIN
	Pyrola rotundifolia L.	Pyrola rotundifolia	Lambakörwad, lutöbbi rohhi	W <sup>F</sup>	ENDO		
	Vaccinium oxycoccos L.	Vaccinium oxycoccus		W <sup>F</sup>			NEUR
	Vaccinium myrtillus L.	Vaccinium myrtillus		W <sup>F</sup>			DIGE, RESP
	Vaccinium vitisidaea L.	Vaccinium vitisidaea		W <sup>F</sup>			GEUN, MUS SKIN
Euphorbiaceae	Euphorbia helioscopia L.	Euphorbia helioscopia		W			DIGE
	Cassia fistula L.	Cassia fistula		Р			RESP
	Glycyrrhiza glabra L.	Glycyrrhiza glabra	Kolne pu	Р	GENI, MUSC		
Fabaceae	Ononis repens L.	Ononis spinosa	Lude rohhi	W <sup>F</sup>	ENDO, MUSC		
	Senna alexandrina Mill.	Foliae sennae		Р			DIGE
	<i>Trifolium aureum</i> Pollich	Trifolium agrarium		W <sup>F</sup>			DIGE, GEN
Fagaceae	<i>Quercus infectoria</i> G.Olivier	Quercus infectoria		Р			DIGE
	Quercus robur L.	Quercus robur	Tamme pu	W, C <sup>F</sup>	SKIN	DIGE	DIGE, GEUN
	Centaurium erythraea Rafn.	Erythraea centaurium		W <sup>F</sup>			DIGE, MUS
Gentianaceae	<i>Gentiana</i> sp.	Gentiana		W			DIGE
	Gentianella amarella (L.) Harry Sm.	Gentiana amarella		W			DIGE, PSYC
	Erodium cicutarium (L.) L'Hér.	Erodium cicutarium		W			DIGE
	Geranium pusillum L.	Geranium pusillum		W			RESP, SKIN
Geraniaceae	Geranium robertianum L.	Geranium robertianum	Rülli küined, russekud, punnase rosi rohi	W <sup>F</sup>	SKIN		
	<i>Geranium</i> sp.	Geranium		С			EAR
	Geranium sylvaticum L.	Geranium sylvaticum		W			GENI

Family	Latin Name	Name in the Source	Local Name	Origin of Plant	Luce	Aronson	Alksnis
Grossulariaceae	Ribes rubrum L.	Ribes rubrum		W, C <sup>F</sup>			RESP
Hypericaceae	Hypericum perforatum L.	Hypericum perforatum	Emmaste rohhi, raeste punned	W <sup>F</sup>	DIGE, GENI, RESP, SKIN		GENI, GEUN
T · 1	Crocus sp.	Crocus		С			DIGE
Iridaceae	Gladiolus sp.	Gladiolus		С			DIGE
	Glechoma hederacea L.	Glechoma hederacea	Rosi rohhi, kassi naered	W <sup>F</sup>	SKIN		DIGE, RESP
	Lamium album L.	Lamium album		W			GENI
	Mentha × piperita L.	Mentha piperita		C, (W) <sup>F</sup>			CARD, DIGI MUSC, NEU RESP
	Mentha spicata L.	Mentha crispa		C, (W) <sup>F</sup>		NEUR	DIGE, RESP
Lamiaceae	Origanum vulgare L.	Origanum vulgare	Naeste punned	W <sup>F</sup>	GENI		DIGE
	Prunella vulgaris L.	Prunella vulgaris		W			RESP
	Salvia rosmarinus Spenn.	Rosmarinöl		С, Р			NEUR
	Salvia glutinosa L.	Salvia glutinosa		С			GENI
	Thymus serpyllum L.	Thymus chamaedrys <sup>AL</sup> Thymus serpyllum <sup>L</sup>	Rabanduse rohhi	W, (C) <sup>F</sup>	SKIN		RESP
Lauraceae	Cinnamomum camphora (L.) J.Presl	Cinnamomum camphora <sup>L</sup> , Laurus Camphora <sup>AR</sup>	Kampwer	Р	ENDO	DIGE, EAR, GEUN	
	Laurus nobilis L.	Laurus nobilis	Loorberid	Р			GEUN, SKIN
Linaceae	Linum catharticum L.	Linum catharticum		W <sup>F</sup>			PSYC
	Linum usitatissimum L.	Linum usitatissimum		С			EYE, GEUN SKIN
Loganiaceae	Strychnos nuxvomica L.	Strychnos nuxvomica <sup>L, AR</sup> , Nux vomica <sup>AL</sup>	Rebbase rohhi	Р	DIGE	DIGE, GEUN	DIGE, NEUI SKIN
Lycopodiaceae	Lycopodium clavatum L.	Lycopodium clavatum	Nöia rohhi, terwise rohhi	W <sup>F</sup>	DIGE, SKIN		
Lycopoulaceae	Huperzia selago (L.) Bernh. ex Schrank & Mart.	Lycopodium selago		W <sup>F</sup>			DIGE, SKIN
Malvaceae	<i>Tilia</i> sp.	Lindenblüthentee		W, C <sup>F</sup>			DIGE, GEUN RESP, SKIN
Melanthiaceae	Paris quadrifolia L.	Paris quadrifolia	Hora marjad, ussilak	W <sup>F</sup>	GEUN		
Menyanthaceae	Menyanthes trifoliata L.	Menyanthes trifoliata		W <sup>F</sup>			CARD, DIGI GEUN, NEU RESP
	Nuphar lutea (L.) Sm.	Nuphar lutea	Koltsed kuppo lehhed	W, (C) <sup>F</sup>	CARD		
Nymphaeaceae	Nymphaea alba L.	Nymphaea alba	Wallged kuppo lehhed	W <sup>F</sup>	CARD		
	Nymphaea sp.	Nymphaea		W			GEUN

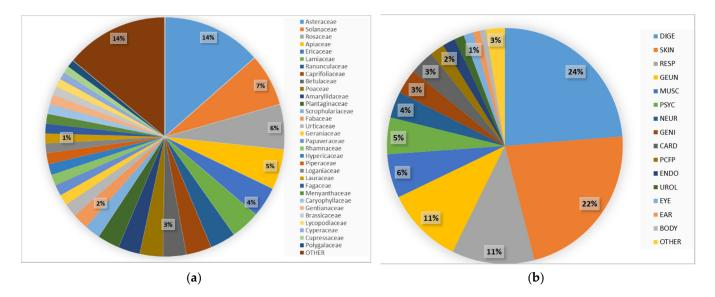
Family	Latin Name	Name in the Source	Local Name	Origin of Plant	Luce	Aronson	Alksnis
Oleaceae	Fraxinus excelsior L.	Fraxinus excelsior		W, C <sup>F</sup>			MUSC, NEU
	Syringa vulgaris L.	Syringa		W <sup>F</sup>			RESP
0.111	Dactylorhiza maculata (L.) Soó	Orchis maculata		(W) <sup>F</sup>			GENI, PCFI
Orchidaceae	<i>Epipactis palustris</i> (L.) Crantz	Epipactis palustris		W			ENDO, PSY
Orobanchaceae	Pedicularis sp.	Pedicularis		W			SKIN
Oxalidaceae	Oxalis acetosella L.	Oxalis acetosella		W <sup>F</sup>			GEUN
Papaveraceae	Chelidonium majus L.	Chelidonium majus	Werre urma rohhi	W, C <sup>F</sup>	DIGE, EYE, SKIN		SKIN
Tapaveraceae	Papaver somniferum L.	Papaver somniferum		W, C			PSYC
D	Picea abies (L.) H.Karst.	Fichtenrinde		W			DIGE
Pinaceae	Pinus sylvestris L.	Pinus sylvestris	Manna pu	W, (C) <sup>F</sup>	DIGE, ENDO, SKIN		
Piperaceae	Piper nigrum L.	Piper nigrum <sup>L</sup> , Pfeffer <sup>AL</sup>	Walge ja must pippar	Р	DIGE		DIGE, EAR RESP, SKIN
	Linaria vulgaris Mill.	Linaria vulgaris		W <sup>F</sup>			SKIN
	Plantago major L.	Plantago major	Tee lehhed	W <sup>F</sup>	SKIN		DIGE, SKIN UROL
	Veronica agrestis L.	Veronica agrestis		W			PSYC
Plantaginaceae	Veronica arvensis L.	Veronica arvensis		W			PSYC
U U	Veronica beccabunga L.	Veronica beccabunga		W <sup>F</sup>			GEUN, MUS
	Veronica longifolia L.	Veronica longifolia		W			SKIN
	Veronica officinalis L.	Veronica officinalis	Jooksja rohhi, jaani rohhi, mailase rohhi	W <sup>F</sup>	CULT, ENDO, GEUN, SKIN		
	Alopecurus pratensis L.	Roggengras		W, C <sup>F</sup>			GEUN
	Avena sativa L.	Haferkörner, Haferstroh		(W, C) <sup>F</sup>			DIGE, RES
	Briza media L.	Briza media		W			DIGE, GEU
D	Calamagrostis sp.	Calamagrostis		W			GENI
Poaceae	Hordeum vulgare L.	Gerstenkörner, Gerstengrütze		С			EYE, SKIN
	Secale cereale L.	Roggenblüthe, Roggenähren, Roggenmehl, Roggenbrod		С			DIGE, RES SKIN
	Triticum sp.	Weizenmehl		(W, (C)) <sup>F</sup>			SKIN
	Persicaria maculosa Gray	Polygonum persicaria		W <sup>F</sup>			SKIN
Polygalaceae	Polygala amara L.	Polygala amara		W <sup>F</sup>			PSYC
	Polygala sp.	Polygala		(W, C) <sup>F</sup>			GEUN, PSY

Family	Latin Name	Name in the Source	Local Name	Origin of Plant	Luce	Aronson	Alksnis
	Polygala vulgaris L.	Polygala vulgaris		W <sup>F</sup>			GENI
	Rumex crispus L.	Rumex crispus		(W) <sup>F</sup>			DIGE, SKIN
Polygonaceae	Rumex obtusifolius L.	Rumex obtusifolius	Hobbosehoblikad	W	DIGE, SKIN		
	Dryopteris filixmas (L.) Schott	Aspidium filix mas		W			SKIN
Polypodiaceae	Polypodium vulgare L.	Equisetum fragile, Engelsüß	Rinna rohhi	W <sup>F</sup>	RESP		
Primulaceae	Lysimachia vulgaris L.	Lysimachia vulgaris		W, (C <sup>F</sup> )			DIGE
	Aconitum napellus L.	Aconitum napellus		W			SKIN
	Actaea spicata L.	Actaea spicata	Akkitse haiguse rohi	W <sup>F</sup>	GEUN, PSYC		PSYC
	Anemone nemorosa L.	Anemone nemorosa	Külma ellased	W <sup>F</sup>	EYE, SKIN		
Ranunculaceae	Caltha palustris L.	Caltha palustris	Warsa kabjad, kuller kuppud	W <sup>F</sup>	DIGE		
	Consolida regalis Gray	Delphinium consolida		W, (C <sup>F</sup> )			DIGE, RES
	Ranunculus ficaria L.	Ranunculus ficaria		W, (C) <sup>F</sup>			CARD
	Ranunculus acris L.	Ranunculus acris	Tullikad, sobia rohhi, jooksja rohhi, pöld ingwerid, tullililled	W <sup>F</sup>	CARD, ENDO, GEUN, MUSC, SKIN		SKIN
Pharmana	Frangula alnus Mill.	Rhamnus frangula		W, (C) <sup>F</sup>			DIGE, MUS SKIN, URC
Rhamnaceae	Rhamnus cathartica L.	Rhamnus cathartica	Paaks pu	W, (C) <sup>F</sup>	DIGE, SKIN		RESP
	Argentina anserina (L.) Rydb.	Hippocrepis comosa	Hoolmete rohhi	W	DIGE		
	<i>Comarum palustre</i> L.	Comarum palustre		W <sup>F</sup>			MUSC
	Filipendula ulmaria (L.) Maxim.	Filipendula ulmaria <sup>L</sup> , Spiraea ulmaria <sub>AL</sub>	Wormid, naeste rohhi	W <sup>F</sup>	PCFP		DIGE, EYI NEUR, SKI
	<i>Filipendula vulgaris</i> Moench	Spiraea vulgaris		W, C <sup>F</sup>			DIGE
Rosaceae	Fragaria vesca L.	Fragaria vesca		W, (C) <sup>F</sup>			DIGE, RES
	Geum urbanum L.	Geum urbanum		W <sup>F</sup>			GENI
	Malus sp.	Apfelbaumblätter, Sauere Aepfel	,	W/C			GEUN, SKI
	Malus sylvestris (L.) Mill.	wilder Apfelbaum		W, C <sup>F</sup>			SKIN
	<i>Potentilla erecta</i> (L.) Raeusch.	Tormentilla		W <sup>F</sup>			DIGE, MUS
	Prunus cerasus L.	Prunus cerasus		W, C <sup>F</sup>		PCFP	PCFP
	Prunus domestica L.	Pflaumensaft		С			PCFP

Family	Latin Name	Name in the Source	Local Name	Origin of Plant	Luce	Aronson	Alksnis
	Prunus padus L.	Prunus padus		W, C <sup>F</sup>		GEUN, SKIN	CARD, NEUR UROL
	Rubus caesius L.	Rubus caesius		W <sup>F</sup>			CARD
	Rubus chamaemorus L.	Rubus chamaemorus	Murrakad, (kabbarad, kaas marjad)	W <sup>F</sup>	CARD		
	Rubus idaeus L.	Rubus idaeus		W, C <sup>F</sup>			RESP, SKIN
	Rubus saxatilis L.	Rubus saxatilis		W <sup>F</sup>			MUSC
	Sorbus aucuparia L.	Sorbus aucuparia		W, C <sup>F</sup>			GEUN, MUSC
Rubiaceae	Galium odoratum (L.) Scop.	Asperula		(W) <sup>F</sup>			DIGE
	Galium boreale L.	Galium boreale	Maddarad	W <sup>F</sup>	GENI		
Sapindaceae	Aesculus hippocastanum L.	Aesculus hippocastanum		C <sup>F</sup>			MUSC
Saxifragaceae	Chrysosplenium alternifolium L.	Chrysosplenium alternifolium		W			DIGE, SKIN
Scrophulariaceae	Scrophularia nodosa L.	Scrophularia		W			CARD
	Verbascum thapsus L.	Verbascum thapsus	Ühheksa mehhe wäggi	W <sup>F</sup>	RESP, SKIN	RESP	GEUN, MUSC SKIN
	Capsicum annuum L.	Capsicum annuum	Türgi pippar	Р	GEUN		DIGE, GEUN MUSC
	Datura stramonium L.	Datura stramonium		C, (W) <sup>F</sup>			NEUR, RESP
	Hyoscyamus niger L.	Hyoscyamus niger	Hüllo koera rohhi, hüllo koera hänna rohhi	W <sup>F</sup>	DIGE		DIGE, MUSC NEUR, PSYC SKIN
Solanaceae	Nicotiana rustica L.	Nicotiana rustica <sup>L AL</sup> , Nicotiana tabac. Rustica <sup>AR</sup>	Tubbaka lehhed	С	DIGE, SKIN	EYE, SKIN	DIGE, GEUN RESP, SKIN
	Solanum americanum Mill.	Solanum nigrum		W <sup>F</sup>			PSYC
	Solanum dulcamara L.	Solanum dulcamara	Solika rohhi	W, (C) <sup>F</sup>	DIGE		DIGE, GEUN
	Solanum tuberosum L.	Solanum tuberosum		С			GEUN, NEUF SKIN
Taxaceae	Taxus baccata L.	Taxus baccata	Juhha pu	W, (C) <sup>F</sup>	SKIN		
Thymelaeaceae	Daphne mezereum L.	Daphne mezereum		W, C <sup>F</sup>			DIGE, GEUN
Urticaceae	Urtica urens L.	Urtica urens		W <sup>F</sup>			MUSC, NEUF RESP, SKIN, UROL
	Sambucus ebulus L.	Sambucus ebulus <sup>,</sup>		W, C <sup>F</sup>			SKIN
Viburnaceae	Sambucus nigra L.	Sambucus niger		W, C <sup>F</sup>			CARD, SKIN
	Viburnum opulus L.	Viburnum opulus		W, C <sup>F</sup>			SKIN
	Viola tricolor L.	Viola tricolor	Mailase rohhi	W	SKIN		RESP
Violaceae	Viola arvensis Murray	Viola arvensis		W			PSYC

Family	Latin Name	Name in the Source	Local Name	Origin of Plant	Luce	Aronson	Alksnis
	Aframomum melegueta K.Schum.	Grana paradisi		Р			DIGE
Zingiberaceae	Alpinia galanga (L.) Willd.	Alpinia galanga	Jalgendi jured	Р	PCFP		
	Alpinia officinarum Hance	Radix Galangae		Р			DIGE
	<i>Curcuma zedoaria</i> (Christm.) Roscoe	Curcuma zedoaria		Р			DIGE
Zygophyllaceae	Guaiacum officinale L.	Tinct. Guajaci	Plussas drape	Р			NEUR
Unidentified	Unidentified	Speedeja sahle	speedeja sahle				GEUN

Name in original if listed by more than one source: (L) Luce, (AL) Alksnis, and (AR) Aronson. Origin of plant: if different in Friebe [40] (F): wild (W), cultivated (C), or purchased (P). Abbreviations of disease categories: BLIM—Blood, Blood Forming Organs and Immune Mechanism, CARD—Cardiovascular, CULT—Culture Bound Syndrome, DIGE—Digestive, EAR—Ear, ENDO—Endocrine/Metabolic and Nutritional, EYE—Eye, GENI—Female Genital, GEUN—General and Unspecified diseases, MUSC—Musculoskeletal, NEUR—Neurological, PCFP—Pregnancy, Childbearing, Family Planning, PSYC—Psychological, RESP—Respiratory, SKIN—Skin.

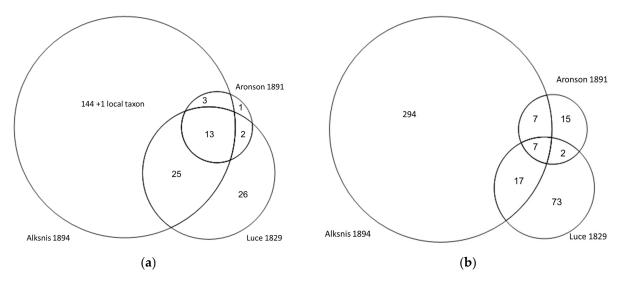


**Figure 1.** Proportional distribution of DUR among (**a**) plant families and (**b**) general disease categories. For abbreviations of the diseases see Table 1 below.

The proportion of single DUR is high in the three studies: 50% for Alksnis and Aronson and 60% for Luce. The records with more than two DURs constitute 16% in the works of Luce and Aronson and 28% in Alksnis. Examples of multifunctionality include *Artemisia absinthium*, for which Luce reported five DUR, Alksnis reported six DUR, and Aronson reported two DUR; *Valeriana officinalis*, for which Luce reported two DUR, Alksnis reported eight DUR, and Aronson reported six DUR; and Aronson reported six DUR; and *Taraxacum officinale* (one DUR in all works).

Of all the taxa described by the authors, 22 were clearly purchased (12 of them described only by Alksnis). There is a high number of taxa described as wild by Friebe [40], but according to current classifications they are regarded as cultivated.

Alksnis's article contained the greatest number of taxa, while he also had the highest number of taxa identified on the genus level (Figure 2, Table 2). Thirteen taxa were present in all three works: Achillea millefolium, Allium cepa, Arnica montana, Artemisia absinthium, Betula, Levisticum officinale, Matricaria chamomilla, Nicotiana rustica, Strychnos nux-vomica, Taraxacum officinale, Valeriana officinalis, Verbascum thapsus, and Quercus robur. Although Alksnis clearly used Aronson's work (often referring to him), he did not include three taxa (*Cinnamomum camphora* shared with Luce and *Prunus cerasus* and *Ferula assa-foetida* mentioned solely by Aronson—of them only *Prunus cerasus* grows locally).



**Figure 2.** Proportional Venn diagrams showing the number of overlapping species (**a**) and Use Instances (UI) (**b**) among the three authors.

	Luce 1829	Aronson 1891	Alksnis 1894
Таха	66	19	186
DUR	123	35	445
UI	99	31	325
Most-diversely used species (DUR)	Ranunculus acris (9), Hypericum perforatum (7), Artemisia absinthium (5)	Valeriana officinalis (6), Cinnamomum camphora (4), Matricaria chamomilla (3)	Allium cepa (10), Urtica urens (10), Betula spp. (9)
Most-mentioned etic disease categories (DUR)	SKIN (38), DIGE (33), GEUN (10), ENDO (9)	GEUN (9), DIGE (9), SKIN (5), RESP (2)	DIGE (104), SKIN (94), RESP (64), GEUN (46)

Table 2. Comparison of the three authors.

While for all three authors the Asteraceae family had the most mentioned taxa and DUR, the other botanical families differ. In Luce's work, the second and third most important families are Ranunculaceae and Apiaceae, while in Alksnis, they are Solanaceae and Rosaceae and in Aronson they are Caprifoliaceae and Lauraceae. In terms of species, Luce recorded the highest diversity of general categories in which the plant is used for *Ranunculus acris* and *Hypericum perforatum*; Alksnis for *Arnica montana, Juniperus communis, Urtica urens,* and *Hyoscyamus niger*; and Aronson for *Veronica officinalis* and *Matricaria chamomilla*. The number of DUR per plant varies from author to author.

Skin and digestive diseases are the most mentioned medicinal use categories for all three authors, and while general and unspecified diseases are the third most mentioned category for Luce and Aronson, they are number four for Alksnis. For Alksnis, respiratory diseases represent the third most-mentioned category, whereas the other two authors reported far fewer DUR in this category (Table 2).

The Jaccard Similarity Indexes show the highest overlap between Luce and Aronson on both the taxa and use instance (UI) level (Table 3). While there are some similar uses mentioned by all three, or at least two, of the authors, there are many more different applications. *Artemisia absinthium*, being the most diversely used plant, shows some overlaps (dysentery and abdominalgia in Luce and Alksnis, fever in Alksnis and Aroson) as well as divergences in use (ulcers and malaria in Luce, and internal diseases and actual neurosis in Alksnis). *Tanacetum vulgare* is a rather rare example of complete agreement in use: worm infestation in both Luce and Alksnis.

Table 3. Jaccard Indexes (JI) showing the proportional overlap between the authors.

Taxa/UI	Luce 1829	Aronson 1891	Alksnis 1894
Luce 1829	Х	0.07438	0.06
Aronson 1891	0.214286	Х	0.040936
Alksnis 1894	0.193878	0.084656	Х

An interesting example is that of *Rhododendron tomentosum*, used to treat lice in Luce, to which Alksnis added uses against pulmonary tuberculosis, bone pain, and general deteriorating health. Luce reported the use of *Ranunculus acris* against gout, dropsy, vesicating, amaurosis, hip pain, rheumatism, and fever, while Alksnis reported its use to treat cold and burn wounds. Likewise, Luce mentioned the use of *Viola tricolor* against skin diseases, whereas Alksnis noted it use against whooping cough. While Luce recorded the use of *Silene vulgaris* against urological diseases, Alksnis mentioned its use to treat joint rheumatism (musculoskeletal category).

## 3. Discussion

#### 3.1. Why Such Diversity?

The Jaccard Similarity Index is remarkably low: for comparison, the lowest JI from the region recorded in recent years was over 0.54 for all taxa. As the highest similarity was evident between the authors providing the fewest plants and uses, the size of the collection and the region covered play a significant role: while Luce collected on a small island, Aronson covered part of the mainland, which was about three times larger. Considering that the distance between the two regions was around 100 km over the sea and the time between collection dates was about 60 years (two generations), the difference is still considerable. Notably, both authors relied on long-standing personal experiences from the region in which they worked and their own discoveries. Another aspect to consider concerns the plant identifications made by the authors.

While the work of Aronson received little attention from detractors, Luce's work was criticized by some of his contemporaries. Schmidt [39] complained that Luce's works were not reliable, while Lehmann [41] accused him of listing "dubious species" that were not taken into account by later botanists. Regardless of such observations, the majority of later authors cite Luce (often referring to the whole of Estonia).

Aronson and Alksnis published during the same decade, yet the methodology of Alksnis was very different. Remarkably, Alksnis used Luce's and Aronson's works, but he did not copy them, instead he seems to have used them as a reference for a similar use. As Alksnis covered all of Livonia and Courland, he did not obtain the data by practicing there. Moreover, Alksnis's age (at the time of publishing his article he was just 24 years old) did not allow for him to accumulate much practical experience. In addition to his own collection, Alksnis relied on the data mediated by the newspaper and this aspect was heavily criticized by his contemporary colleague, pharmacist Ernests Birzmanis [42]. Birzmanis pointed out the lack of original (Latvian) names in the descriptions of medicinal remedies, questioning the ability to substantiate the accuracy of the Latin and German translations. In the preference to his work, Birzmanis emphasized that with the given report he did not want to diminish the value of Alksnis's published book, but rather with his notes help subsequent authors in the field to correct mistakes in their respective books of interest. Birzmanis noticed several errors in the translations for both taxa and illnesses; however, we cannot automatically consider those adequate. For example, while Alksnis mentions the use of Artemisia vulgaris bulbs for treating nerve diseases, Birzmanis emphasizes that "viboksne" ("vibotne"), which corresponds to Artemisia vulgaris, does not have bulbs and

thus the translation of the Latvian name must have been incorrect. Additionally, Alksnis mentions "kruklis"—for which his book offers three different taxa having this name, while Birzmanis presents *Rhamnus frangula* as the corresponding one. Those two mistakes are probably the most serious additions to the text, yet as the exact source of the information cannot be verified, we decided to keep it unchanged. Birzmanis also criticizes German translations; however, here it is impossible to confirm them. For example, "pirts slota" should have been translated as "die Quast" not "der Basen". As for illnesses, Birzmanis notes "meris" should have been recorded as "die Pest" not "die Seuche" and adds that such translation errors can be found in several places. Birzmanis also adds that in many places the medicinal applications are quite disgusting and thus he doubts these uses are common, likely being utilized by only one or two strange individuals; and if this is in fact the case, he believes they cannot be considered part of Latvian folk medicine, thus trying to idealize Latvian medicine. For example, the use of "cukas zults ar lapu tabaku" (pig bile with tobacco leaves) to treat swellings corresponds to a single event and thus does not warrant inclusion in Latvian folk medicine. However, Birzmanis adds that for the materials, Alksnis himself collected or borrowed from Fricis Brīvzemnieks's book—such silly things are not found. Birzmanis points out that for the materials referred to by Dr. Raphael, the information seems miraculous and unbelievable [42].

Relying on current knowledge, we have observed that the authors, especially Luce, made several potential identification errors leading to the recording of taxa that do not grow in the region. Therefore, regardless of all our efforts to minimize errors and misinterpretations, we cannot guarantee that all the initial identification mistakes have been eliminated. This needs to be taken into consideration while working with the data.

Works by contemporaries of Luce support the idea of the diversity of ethnomedicine at that time. The closest in time to Luce was the unpublished manuscript of pastor and amateur botanist Johann Heinrich Rosenplänter (1782–1846), along with his field notes and loose-leaf herbarium vouchers, which have been thoroughly analyzed recently, showing just a few overlapping plants and no overlap on the use level with Luce's work originating from the same decade (1820–1830) [43].

Another comparable work is that of Dr. Mihkel Ostrov (1863–1940), who not only studied medicine at the University of Dorpat at almost the same time as Alksnis, but was also interested in folk medicine. Ostrov collected medicinal plant knowledge from across Estonia through an appeal in the newspaper. Unlike Alknis, Ostrov also placed great emphasis on the popular names of medicinal plants. Comparing Ostrov's data provided in the manuscript with the article in Alksnis, we found that nearly two-thirds of the used plants overlapped, whereas the uses differed in majority of cases [44]. However, the study of Ostrov was not complete, so the comparison is not fully informative.

Some more similarities can be seen on the genus level with the results obtained by Sile et al. [45], but as their methodology and the actual time of collection of the folklore which is the basis for their study is not stated, a more detailed comparison is not feasible. Moreover, as Alksnis and several other authors also later published in Latvian, the later folklore might have been influenced by literary sources and cannot be considered a good base for comparison.

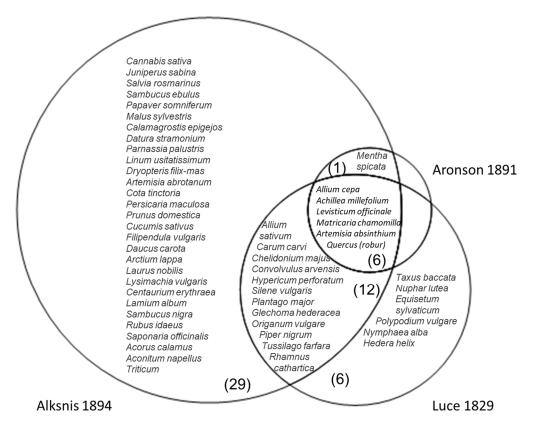
Therefore, we can assume, regardless of any possibly remaining mistakes in identification, that plant use in the 19th century in the region was highly diverse and place-specific. Despite the criticism of Birzmanis towards presenting singular uses, we should not underestimate the importance of even singular uses of local wild taxa, which represent part of the local biocultural diversity. In this framework, for understanding the patterns of formation of LEK, we need to differentiate between locally developed and global, introduced knowledge, which may have already become local. Therefore, source criticism, taking into account the high possibility of error even in the interpreted text or data, as well as in the possible tracking of the origin of the data, is necessary [12,46].

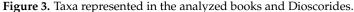
The selected works are situated in very similar local environments and the diseases treated in the 19th century were quite similar. However, comparing the numbers of plants

and uses each author provided, we also need to keep in mind the size of the region the authors covered, which can contribute to the perceived differences in the taxa use. Nevertheless, as we see high divergence in uses regardless of the limits set by flora and diseases, we can assert that an interchange of LEK within the 19th century only occurred for a limited number of species, then related to official medicine. This is very different from the current situation in the region, where overlap is very high and clear signs of homogenization caused by official medicine of the Soviet era can be seen [47].

#### 3.2. Comparison with Dioscorides

Overlap with the taxa mentioned in Dioscorides's *Materia medica* differs among the authors, being highest for Aronson (39%), followed by Luce (38%) and then Alksnis (26%) (Figure 3). However, the highest percentage of overlap (47.5%) is found among the taxa that overlap between the authors (either all three or two of them), while the remaining taxa represent 25% for Luce and 21% for Alksnis. In all cases, the percentage is higher than the 20% proposed by Leonti et al. [14].





Looking at the species combined with their medicinal use, commonly mentioned taxa include *Artemisia absinthium* (digestive and general and unspecified), *Carum carvi* (digestive), *Plantago major* L. (skin), *Chelidonium majus* (skin), and *Achillea millefolium* (skin). Frequently mentioned usages of species are mostly from the medicinal use categories with the most DUR, such as skin, digestive, respiratory, general, and unspecified diseases and symptoms.

Such overlap suggests a potential, although not direct, influence of Dioscorides on local ethnomedicine. However, we need to take into account that both Luce and Aronson had a lot of practical experience and developed remedies on their own, thus not only influencing local ethnomedicine, but also perhaps including their own knowledge without explicitly acknowledging it, creating a "feedback loop" as described by Leonti [12]. This can, in fact, cause an overestimation of the impact of Dioscorides.

Another important point is that the influence of herbals and books on plants and folk medicine should be evaluated along with the literacy level of a society. In Livonia, the study area of this paper, the "reading revolution" did not take place until the middle of the 19th century [48]. Poorly literate people were not able to contribute to, understand, or have access to the increasing numbers of books and texts, but needed mediators able to transmit such knowledge. While we acknowledge that filtering from scientific publications to common use is a known phenomenon in society [49], we need to understand how such

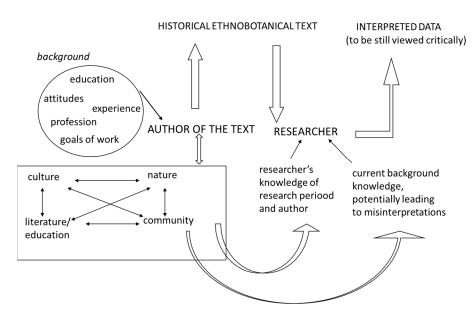
book-based knowledge transferred into practice.
We also cannot underestimate the potential self-discovery of some uses (even if they overlap with Dioscorides). A good example is provided by *Carum carvi*: peasants had an obligation to collect the seeds for the manors, and therefore, they were familiar with the plant and always had it available and used it for food [50]; as a result, many ad hoc uses could also have been tried on demand and entered into circulation after yielding positive results. Another example may be that of *Arnica monatna*. The first Latvian herbal book [42] says that *Arnica montana* grows in Courland, but this claim was later refuted. At that time, many similar yellow-flowered local species could have been mistakenly identified as *A. montana*, as happened among Estonians living in Livonia [51].

#### 3.3. Aspects to Consider When Interpreting the Data

The increasing influence of pharmacies and doctors in the 19th century influenced people in their wild plant usage. Although this has an effect on people's medicinal plant usage, i.e., certain usages decrease or disappear as a result of switching to pharmaceutical products, this influence is, in retrospect, difficult to quantify, especially because other factors like people's beliefs in certain cultural treatments, as well as an aversion to pharmacies and doctors, also have to be considered here.

We recommend that future researchers wanting to interpret historical sources consider the following aspects (summarized in Figure 4):

- (1) The greatest possible attention needs to be given to the background of the authors and the general context in which the work was written, the available supporting tools, and the existing knowledge of that time.
- (2) It is important to understand the metalanguage of the source, e.g., one needs to study the source in the context of the time it was written and understand the natural, cultural, and societal settings of that time. This not only applies to historical archival sources, but also to earlier ethnobotanical literature.
- (3) Keep in mind that current background knowledge (on nature, culture, society, literature, etc.) can influence the interpretation of historical data, potentially leading to misinterpretations as the researcher may involuntarily assume the contexts have some elements in common.
- (4) Throughout all the work, and also after the interpretation is completed, vigilant source-criticism and self-criticism need to be present.



**Figure 4.** Aspects to consider when interpreting historical ethnobotanical works. Adapted from Sõukand [52].

#### 4. Materials and Methods

An Excel database was created by manually selecting relevant information and entering it into the database. Every independent use in the sources was accounted for as a Detailed Use Report (DUR), where the informant *i* mentions a specific medicinal use, based on the use categories of the specific author, of the plant part (*p*, e.g., fruits, leaves, aerial parts, flowers, etc., if provided), considering also the form in which the plant part is used (*f*, e.g., fresh, dried, frozen, refrigerated) and specific way of preparation, if provided. Every DUR was entered on a separate row in the excel spreadsheet.

The historical medicinal data (originally mentioned disease or symptom recorded in German) was interpreted on the basis of the provided name and its correspondence to equivalents reported in historical and current literature [53,54]. To identify general disease categories, we relied on the symptoms or conditions associated with the disease and the ICPC-2 classification [55] was applied for comparative purposes. For comparison, we also calculated Use Instances (UI), where one UI corresponds to the specific plants used in an etic disease category according to the ICPC-2, regardless of the number of different emic diseases treated. Comparison between the three ethnobotanical sources was made using the Jaccard Similarity Index (JI), adopting the methodology of González-Tejero et al. [56]: JI = (C/(A+B - C)), where A represents the number of taxa/UI in sample A, B is the number of taxa/UI in sample B, and C is the number of taxa/UI common to A and B.

The plants and their names given in the books were checked for reliability using:

- Flora Europaea [57] to verify the plant identifications and with floras of that time [36–38] to confirm that the plants really grew in the region when the books were published;
- Vilbaste [35], Beiche [58], Genaust [59], and Hiller and Melzig [60] comparing the local and German names and descriptions;
- online biodiversity databases (https://elurikkus.ee/ and https://www.latvijasdaba.lv/, accessed on 29 October 2021) to confirm the presence and distribution of the taxa in the region;
- other herbal texts and books [61–63].

The current names provided follow Plants of the World Online [64], except for two taxa (*Taraxacum officinale* and *Ononis repens*), which are based on Flora Europaea [57].

Graphs and diagrams were created with Excel, while proportional Venn diagrams were created using the PAST Toolkit Venn diagram plotter software program (https://omics.pnl.gov/software/venn-diagram-plotter, accessed on 26 October 2021).

## Region

The area of data gathering for Alksnis included present-day Latvia and southern Estonia, while Luce covered modern-day Saaremaa and Aronson, which are the surroundings of present-day Liepaja (Figure 5).



**Figure 5.** (a) Study region within Europe; (b) regions where authors worked (ArcGIS, historical borders according to H. Laakmann [65], edited by the second author M.A.).

Latvia's and Estonia's landscapes belong to the Eastern European hilly lowlands (the highest point being 318 m above sea level), and consist of approximately 50% (mainly) pine forest, alternating with meadows and swamps and mixed deciduous forest towards the south. A wide variety of wild berries and mushrooms also grow there [66], see also Lehmann [41] and Schmidt [39]. The climate in Estonia and Latvia is similar: bordered by the Baltic Sea, it is moist and humid with an annual precipitation between 600 and 700 mm. Podzol soils predominate [66].

Livonia and Courland underwent constant changes in rulership and repeated attempts at Germanization and Russification, heavily affecting the diverse local cultures. The first invasion started in the 13th century and German influence lasted with various interruptions of leadership until World War I [65,67,68]. Divided into two at the end of the 16th century, Livonia was conquered by Sweden, while Courland remained with Poland; the 18th century saw the Russian occupation of both regions and the beginning of the 20th century brought independence [65,67–70].

During this time of continual leadership changes, the influence and importance of Germans and Baltic Germans remained the same and was even intensified by several waves of German immigration. Among the immigrants, there were often intellectuals and academics who were immediately accepted as part of the higher social classes. Another effect of this cultural influence and the immigration of academics was that the academic language in the region was German for a long time. Also, peasants, being mostly locals and making up the majority of inhabitants, remained illiterate for a long time. Therefore, the field of science in Livonia was established by Germans and Baltic Germans, and as a result, the German language was utilized up until the end of the 19th century [71–73].

#### 5. Conclusions

Our results demonstrate high biocultural diversity in terms of taxa and their medicinal use within a limited temporal and spatial context, especially regarding the use of local, wildly growing plants. The high overlap among the three authors and with scholarly sources as well as the use of cultivated and purchased taxa do not diminish the value of the biocultural diversity of the medicinal use of locally growing plants. The authors encourage researchers to study and re-evaluate historical ethnobotanical works from recent centuries in Europe in order to better evaluate the evolution of medicinal ethnobotany.

**Author Contributions:** Conceptualization, R.S. and A.P.; Methodology, R.S. and J.P.; Validation, R.S., J.P. and R.K.; Formal analysis, M.A. and R.S.; Resources, R.S.; Data curation, M.A. and R.S.; Writing—original draft preparation, M.A., J.P., R.K., B.P., A.S. and R.S.; Writing—review and editing, R.S., A.P. and R.K.; Visualization, R.S. and M.A.; Supervision, R.S. and A.P. All authors have read and agreed to the published version of the manuscript.

**Funding:** The research was supported by the European Research Council (ERC) under the European Union's Horizon 2020 research and innovation program (Starting Grant project "Ethnobotany of divided generations in the context of centralization", Grant agreement No. 714874).

Institutional Review Board Statement: Not applicable.

Informed Consent Statement: Not applicable.

Data Availability Statement: https://doi.org/10.5281/zenodo.6106746 (accessed on 2 February 2022).

**Conflicts of Interest:** The authors declare no conflict of interest. The funders had no role in the design of the study; in the collection, analyses, or interpretation of data; in the writing of the manuscript, or in the decision to publish the results.

#### References

- 1. Casas, A.; Blancas, J.; Lira, R. Mexican Ethnobotany: Interactions of People and Plants in Mesoamerica. In *Ethnobotany of Mexico*; Lira, R., Casas, A., Blancas, J., Eds.; Springer: New York, NY, USA, 2016; pp. 1–19. [CrossRef]
- Kujawska, M.; Łuczaj, Ł.; Typek, J. Fischer's Lexicon of Slavic beliefs and customs: A previously unknown contribution to the ethnobotany of Ukraine and Poland. J. Ethnobiol. Ethnomed. 2015, 11, 85. [CrossRef] [PubMed]
- 3. Kujawska, M.; Klepacki, P.; Łuczaj, Ł. Fischer's Plants in folk beliefs and customs: A previously unknown contribution to the ethnobotany of the Polish-Lithuanian-Belarusian borderland. *J. Ethnobiol. Ethnomed.* **2017**, *13*, 20. [CrossRef] [PubMed]
- 4. Spałek, K.; Spielvogel, I.; Proćków, M.; Proćków, J. Historical ethnopharmacology of the herbalists from Krummhübel in the Sudety Mountains (seventeenth to nineteenth century), Silesia. J. Ethnobiol. Ethnomed. 2019, 15, 24. [CrossRef] [PubMed]
- Teixidor-Toneu, I.; Kjesrud, K.; Bjerke, E.; Parekh, K.; Kool, A. From the "Norwegian Flora" (Eighteenth Century) to "Plants and Tradition" (Twentieth Century): 200 Years of Norwegian Knowledge about Wild Plants. *Econ. Bot.* 2020, 74, 398–410. [CrossRef]
- 6. Pardo-de-Santayana, M.; Quave, C.; Sōukand, R.; Pieroni, A. Medical Ethnobotany and Ethnopharmacology of Europe. In *Ethnopharmacology*; Heinrich, M., Jäger, A., Eds.; John Wiley & Sons, Ltd.: Chichester, UK, 2015; pp. 343–356. [CrossRef]
- Svanberg, I.; Łuczaj, Ł.; Pardo-De-Santayana, M.; Pieroni, A. History and current trends of ethnobiological research in Europe. In *Ethnobiology*; Anderson, E.N., Pearsall, D., Hunn, E., Turner, N., Eds.; Wiley-Blackwell: Hoboken, USA, 2011; pp. 189–212. [CrossRef]
- Dioscorides, P. De Materia Medica, 3rd ed.; Introduction by John Scarborough; Lily, T., Beck, Y., Eds.; Olms-Weidmann: Hildesheim, Germany, 2017; pp. 1–540.
- 9. Buenz, E.; Schnepple, D.; Bauer, B.; Elkin, P.; Riddle, J.; Motley, T. Techniques: Bioprospecting historical herbal texts by hunting for new leads in old tomes. *Trends Pharmacol. Sci.* 2004, 25, 494–498. [CrossRef] [PubMed]
- 10. Halberstein, R. Medicinal plants: Historical and cross-cultural usage patterns. Ann. Epidemiol. 2005, 15, 686–699. [CrossRef]
- 11. Jamshidi-Kia, F.; Lorigooini, Z.; Amini-Khoei, H. Medicinal plants: Past history and future perspective. *J. Herbmed Pharmacol.* **2018**, *7*, 1–7. [CrossRef]
- 12. Leonti, M. The future is written: Impact of scripts on the cognition, selection, knowledge and transmission of medicinal plant use and its implications for ethnobotany and ethnopharmacology. *J. Ethnopharmacol.* **2011**, *134*, 542–555. [CrossRef]
- 13. Leonti, M.; Casu, L.; Sanna, F.; Bonsignore, L. A comparison of medicinal plant use in Sardinia and Sicily–De Materia Medica revisited? *J. Ethnopharmacol.* 2009, 121, 255–267. [CrossRef]
- Leonti, M.; Cabras, S.; Weckerle, C.; Solinas, M.; Casu, L. The causal dependence of present plant knowledge on herbals: Contemporary medicinal plant use in Campania (Italy) compared to Matthioli (1568). *J. Ethnopharmacol.* 2010, 130, 379–391. [CrossRef]
- Sõukand, R.; Mattalia, G.; Kolosova, V.; Stryamets, N.; Prakofjewa, J.; Belichenko, O.; Kuznetsova, N.; Minuzzi, S.; Keedus, L.; Prūse, B.; et al. Inventing a herbal tradition: The complex roots of the current popularity of Epilobium angustifolium in Eastern Europe. *J. Ethnopharmacol.* 2020, 247, 112254. [CrossRef] [PubMed]
- 16. Anegg, M.; Prakofjewa, J.; Kalle, R.; Sōukand, R. Local Ecological Knowledge and folk medicine in historical Esthonia, Livonia, Courland and Galicia, 1805–1905 (1.0) [Data set]. Zenodo 2021. [CrossRef]
- 17. Anegg, M. Medicinal Usage of Wild Plants in the Historic Regions of Livonia and Courland in the 19th Century. Master's Thesis, Ca' Foscari University, Venice, Italy, 5 March 2021.

- 18. Von Luce, J.W.L. Topographische Nachrichten von der Insel Oesel, In Medicinischer Und Ökonomischer Hinsicht; W.F.Häcker: Riga, Latvia, 1823; pp. 1–383.
- 19. Aronson, E. Ueber die Volksheilmittel der Letten. Mag. Der Lettisch-Literärischen Ges. 1891, 19, 185–203.
- 20. Alksnis, J. Materialien zur lettischen Volksmedizin. *Histor. Stud. Aus Dem Pharmakol. Inst. Der Kaiserl. Universität. Dorpat.* **1894**, 4, 166–283.
- 21. Von Luce, J.W.L. Heilmittel der Ehsten auf der Insel Oesel; Gotthard Marquardt: Pernau, Livonia, 1829; pp. 1–126.
- 22. Gottzmann, C.; Hörner, P. Lexikon der Deutschsprachigen Literatur des Baltikums und St. Petersburgs: Vom Mittelalter Bis Zur Gegenwart; Walter de Gruyter: Berlin, Germany, 2011; pp. 1–1476.
- Demitsch, W. Literärische Studien über die wichtigsten russischen Volksheilmittel aus dem Pflanzenreiche. Ph.D. Thesis, Dorpat University, Dorpat, Estonia, 23 March 1888.
- 24. Alksnis, J. Dazchas peezihmes tautas ahrztneecibas materialu krahjejeem. "Dienas Lapa" Peelikums 1892, 9, 130–133.
- 25. Alksnis, J. Tautas medicīniskie materiāli. Rakstu krājums, izdots no Rīgas latviešu biedrības Zinību komisijas 1898, 12, 1–46.
- 26. Ilsters, J. Botanika tautas skolām un pašmācībai; Puhzischu Ģederta: Rīga, Latvia, 1883; pp. 1–144.
- 27. Ilsters, J. Stahdu draugeem uz jaunu zeedu-laikmetu. Balss 1885, 20, 3-4.
- 28. Ilsters, J. Tautas medizina. "Dienas Lapa" Peelikums 1891, 2, 27–30.
- 29. Birzmans, E. Luhgums. Latweeschu Awises 1897, 10, 1.
- 30. Birzmanis, E. Latvijas ārstniecības stādi; Kalniņš & Deučmanis: Rīga, Latvia, 1896; pp. 1–111.
- Ančesvka, I. Latviešu dziedināšanas tradīcija: Teorētiskie un praktiskie aspekti: Promocijas darba kopsavilkums. Ph.D. Thesis, Latvijas Universitāte, Rīga, Latvia, 24 April 2018.
- 32. Rowell, M. Russian medical botany before the time of Peter the Great. Sudhoffs Arch. 1978, 62, 339–358.
- 33. Glück, L. Skizzen aus der Volksmedicin und dem medicinischen Aberglauben in Bosnien und der Hercegovina. *Wiss. Mitt. Bosnien. Herceg.* **1894**, *2*, 392–454.
- Sõukand, R.; Kalle, R. (Eds.) HERBA: Historistlik Eesti Rahvameditsiini Botaaniline Andmebaas; EKM Teaduskirjastus: Tartu, Estonia, 2008; Available online: http://herba.folklore.ee (accessed on 21 December 2021).
- 35. Vilbaste, G. Eesti taimenimetused; Emakeele Selts: Tallinn, Estonia, 1993; pp. 1–706.
- 36. Fischer, J. Versuch einer Naturgeschichte von Livland, 2nd ed.; Nicolovius: Königsberg, Germany, 1791; pp. 1–826.
- 37. Grindel, D.H. Botanisches Taschenbuch für Liv-, Cur- Und Ehstland; Hartmann: Riga, Latvia, 1803; pp. 1–575.
- 38. Fleischer, J.G. Flora von Esth-, Liv- und Kurland, 2nd ed.; Bunge: Mitau, Latvia, 1853; pp. 1–291.
- 39. Schmidt, F. Flora des Silurischen Bodens von Ehstland, Nord-Livland und Oesel; Laakmann: Dorpat, Estonia, 1855; pp. 1–114.
- Friebe, W.C. Oekonomisch-Technische Flora f
   *Ür Liefland*, Ehstland und Kurland; Hartmannische Buchhandlung: Riga, Latvia, 1805; pp. 1–392.
- 41. Lehmann, E. Flora von Polnisch-Livland; Mattiesen: Dorpat, Estonia, 1895; pp. 1–556.
- 42. Birsmanis, E. Materiāli Latviešu Tautas Medicīnai; Kalniņš un Deučmans: Rīga, Latvia, 1895; pp. 1–20.
- 43. Kalle, R.; Sõukand, R. The name to remember: Flexibility and contextuality of preliterate folk plant categorization from the 1830s, in Pernau, Livonia, historical region on the eastern coast of the Baltic Sea. *J. Ethnopharmacol.* **2021**, *264*, 113254. [CrossRef] [PubMed]
- 44. Kalle, R.; Pieroni, A.; Svanberg, I.; Sōukand, R. Early Citizen Science Action in Ethnobotany: The Case of the Folk Medicine Collection of Dr. Mihkel Ostrov in the Territory of Present-Day Estonia, 1891–1893. *Plants* **2022**, *11*, 274. [CrossRef] [PubMed]
- 45. Sile, I.; Romane, E.; Reinsone, S.; Maurina, B.; Tirzite, D.; Dambrova, M. Medicinal plants and their uses recorded in the Archives of Latvian Folklore from the 19th century. *J. Ethnopharmacol.* **2020**, *249*, 112378. [CrossRef]
- Kalle, R.; Belichenko, O.; Kuznetsova, N.; Kolosova, V.; Prakofjewa, J.; Stryamets, N.; Mattalia, G.; Šarka, P.; Simanova, A.; Prūse, B.; et al. Gaining momentum: Popularization of Epilobium angustifolium as food and recreational tea on the Eastern edge of Europe. *Appetite* 2020, 150, 104638. [CrossRef]
- 47. Sõukand, R.; Kalle, R.; Pieroni, A. Homogenisation of Biocultural Diversity: Plant Ethnomedicine and Its Diachronic Change in Setomaa and Võromaa, Estonia, in the Last Century. *Biology* **2022**, *11*, 192. [CrossRef] [PubMed]
- Talts, M. The role of popular science literature in shaping Estonians' world outlook. Историко-биологические Исследования 2013, 5, 59–83. Available online: https://www.digar.ee/arhiiv/nlib-digar:125277 (accessed on 21 December 2021).
- Foster, G. Hippocrates' Latin American Legacy. Humoral Medicine in the New World; Gordon & Breach Science Pub: Berlin, Germani, 1994; pp. 1–235.
- Sõukand, R.; Kalle, R. Changes in the Use of Wild Food Plants in Estonia: 18th–21st Century; Springer International Publishing: New York, NY, USA, 2016; pp. 1–175.
- 51. Sõukand, R.; Raal, A. How the name Arnica was borrowed into Estonian. Trames 2008, 12, 29–39. [CrossRef]
- 52. Sõukand, R. Herbal Landscape. Ph.D. Thesis, Tartu Ülikool, Tartu, Estonia, 9 November 2010.
- Riecke, J. Die Fr
  ühgeschichte der Mittelalterlichen Medizinischen Fachsprache im Deutschen; Walter de Gruyter: Berlin, Germany, 2004; pp. 1–650.
- 54. Verein Für Computergenealogie E.V. 2004 Onwards, GenWiki, Lexika. Available online: http://wiki-de.genealogy.net/Kategorie: Krankheitsbezeichnung,\_Medizinischer\_Begriff (accessed on 7 December 2020).
- International Classification of Diseases 11th Revision. WHO, 2018. Available online: https://icd.who.int/browse11/l-m/en# /http://id.who.int/icd/entity/2137507044 (accessed on 7 December 2020).

- 56. González-Tejero, M.; Casares-Porcel, M.; Sánchez-Rojas, C.P.; Ramiro-Gutiérrez, J.M.; Molero-Mesa, J.; Pieroni, A.; Giusti, M.E.; Censorii, C.; de Pasquale, C.; Della, A.; et al. Medicinal plants in the Mediterranean area: Synthesis of the results of the project Rubia. J. Ethnopharmacol. 2008, 116, 341–357. [CrossRef]
- Tutin, T.G.; Burges, N.A.; Chater, A.O.; Edmondson, J.R.; Heywood, V.H.; Moore, D.M.; Valentine, D.H.; Walters, S.M.; Webb, D.A. (Eds.) *Flora Europaea*; University Press: Cambridge, UK, 1980; Volume 1–5, Available online: http://ww2.bgbm.org/ EuroPlusMed/query.asp (accessed on 21 December 2021).
- 58. Beiche, W.E. Vollständiger Blütenkalender der Deutschen Phanerogamen-Flora. Unter Zugrundelegung von Dr. Kittel' s Taschenbuch der Flora Deutschlands; Hahn: Hannover, Germany, 1872; pp. 1–656.
- 59. Genaust, H. Etymologisches Wörterbuch der Botanischen Pflanzennamen, 3rd ed.; Springer-Verlag: Basel, Switzerland, 2013; pp. 1–701.
- 60. Hiller, K.; Melzig, M.F. *Lexikon der Arzneipflanzen und Drogen*, 2nd ed.; Spektrum Akademischer Verlag: Heidelberg, Germany, 2006; pp. 1–644.
- 61. Dragendorff, J.G.N. Die Heilpflanzen der Verschiedenen Völker und Zeiten; Enke: Stuttgart, Germany, 1898; pp. 1–892.
- 62. Krebel, R. Volksmedicin und Volksmittel Verschiedener Völkerstämme Russlands; Winter: Leipzig, Germany, 1858; pp. 1–194.
- 63. Rosenthal, D.A. Synopsis Plantarum Diaphoricarum, 2nd ed.; Enke: Erlangen, Germany, 1861; pp. 1–1359.
- 64. Plants of the World Online. Facilitated by the Royal Botanic Gardens, Kew, UK. Available online: https://powo.science.kew.org/ (accessed on 8 December 2021).
- Wittram, R. Baltische Geschichte: Die Ostseelande, Livland, Estland, Kurland, 1180–1918; Wissenschaftliche Buchgesellschaft: Darmstadt, Germany, 1973; pp. 1–323.
- Knappe, E.; Waack, C. Die baltischen Staaten—Geographischer Überblick und Naturräumliche Gliederung. Der Bürger im Staat 2004, 2/3, 85–91.
- 67. von Rauch, G. Geschichte der Baltischen Staaten; Kohlhammer: Stuttgart, Germany, 1970; pp. 1–224.
- 68. Tuchtenhagen, R. Geschichte der Baltischen Länder; Beck: München, Germany, 2005; pp. 1–128.
- 69. Kasekamp, A. A History of the Baltic States, 2nd ed.; Palgrave Macmillan: London, UK, 2018; pp. 1–223.
- Selart, A. Non-German Literacy in Medieval Livonia. In Uses of the Written Word in Medieval Towns: Medieval Urban Literacy II; Mostert, M., Adamska, A., Eds.; Brepols Publishers: Turnhout, Belgium, 2014; Volume 28, pp. 37–63. [CrossRef]
- Drost, A. Historical Borderlands in the Baltic Sea Area: Layers of Cultural Diffusion and New Borderland Theories—The Case of Livonia. J. Hist. for the Public 2010, 7, 10–23. [CrossRef]
- 72. Plath, U. Heimat: Rethinking Baltic German Spaces of Belonging. Kunstiteaduslikke Uurim. 2014, 23, 55–78.
- Tamm, M.; Mänd, A. Introduction: Actors and networks in the medieval and early modern Baltic Sea region. In *Making Livonia—* Actors and Networks in the Medieval and Early Modern Baltic Sea Region; Mänd, A., Tamm, T., Eds.; Routledge: Abingdon, UK, 2020; pp. 1–13.